Update on CropManage Irrigation and Nitrogen Management Decision Support Tool

University of **California** Agriculture and Natural Resources

Michael Cahn Irrigation and Water Resources Advisor UC Cooperative Extension Monterey, Santa Cruz, San Benito Counties

Drivers for better management of water and nitrogen



Water quality regulations in California are becoming stricter and will require improvements in water and nitrogen management

Compliance Pathway 1 Target or **Compliance Pathway 2** Year $A_{FER} + C \times A_{COMP} + A_{IRR} - R =$ Limit 500 $A_{FER} + C \times A_{COMP} = R$ 2022 Target 400 2024 Target 300 2026 Limit 200 2030 Limit 150 2035 Limit 2040 100 Limit 2050 50 Limit

Table C.1-2. Time Schedule for Nitrogen Discharge Targets and Limits

Note: All units are in pounds of nitrogen per acre per year and represent all crops grown and harvested on the entire ranch.

A_{FER} is the amount of fertilizer nitrogen applied in pounds per acre.

C is the compost discount factor used to represent the amount of compost nitrogen mineralized during the year that the compost was applied.

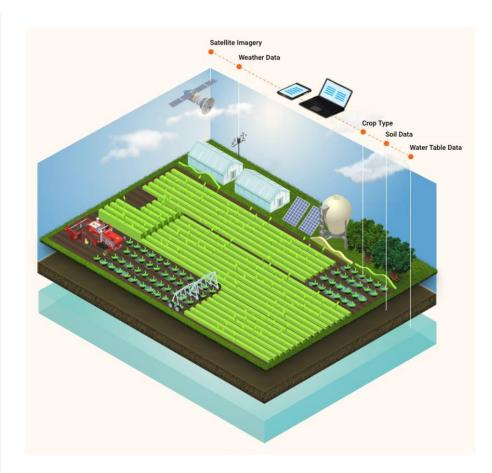
ACOMP is the total amount of compost nitrogen applied in pounds per acre.

AIRR is the amount of irrigation water nitrogen applied in pounds per acre.

R is the amount of nitrogen removed from the field through harvest, sequestration, or other removal methods, in pounds per acre.

CropManage: Online irrigation and nitrogen management decision support

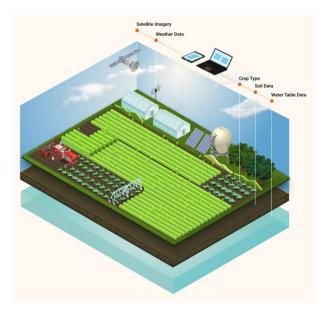
☆ Artichoke 100%ET	×
29 Jul 2020 - 28 Feb 2021	سا 🗘 🖩 🗘
Upcoming Past	Ē
le Drip	🇱 1.9 hr
23 Nov 2020	
실 Drip	🚃 2.3 hr
20 Nov 2020	
실 Drip	₩ 4.9 hr
UAN32	5.8 gal/acre
16 Nov 2020	
🏷 Quick Nitrate Strip	14.3 ppm
	View all events by: 🔢 🖽



cropmanage.ucanr.edu

What CropManage does:

- Provides site-specific recommendations for irrigation and nitrogen management based on soil type, climate, crop type, and crop development stage
- Uses science-based algorithms for developing recommendations
- Maintains records on water and nutrient management (export for regulatory compliance)





A few simple steps to using CropManage

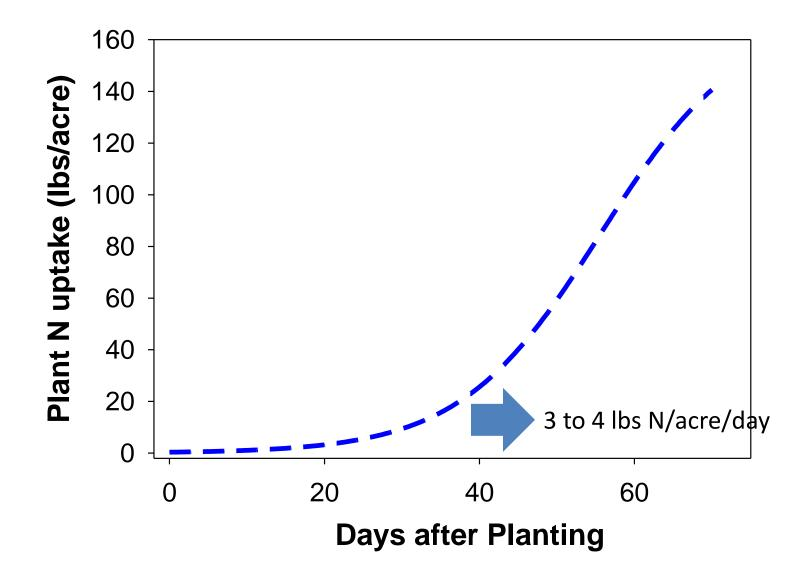
- Open web browser to: cropmanage.ucanr.edu
- Establish user login (free)
- Set up a ranch
- Create a planting
- Enter soil and tissue tests, fertilizer, or irrigation events

Account for all sources of nitrogen

- Residual mineral N in soil (Nitrate and ammonium)
- N in irrigation water
- Nitrogen mineralization from soil, amendments, and previous crop residues



Match N fertilizer applications with crop uptake



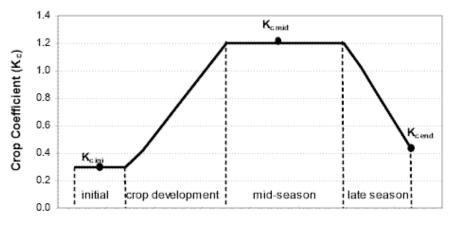
Weather-based irrigation scheduling



Converting Reference ET to Crop ET:

$$ET_{crop} = ET_{ref} \times K_{crop}$$

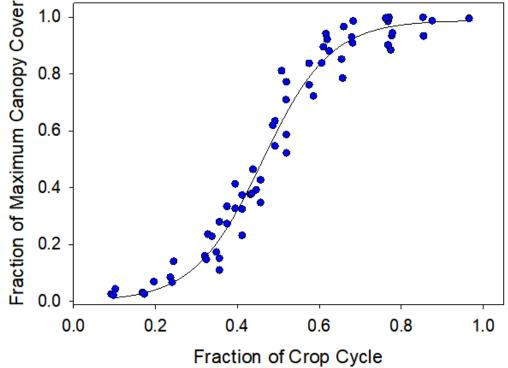
K_c can vary from 0.1 to 1.2



Days after Emergence



Crop coefficient (Kc) is related to canopy cover



Add Watering Event Wa	tering	Event				>	<
Event Date * 8/31/2022	Ē						
Irrigation Method * Drip	*						
Recommendation ③ 1.88 hours Recommendation Summary	(inc	hes		hours		
Manager Amount Enter the amount recommended by a manager	hours	_					
Water Applied Enter the amount that was actually app	hours						
			Ca	ncel	C	Create	

Crops currently supported

- Vegetables (artichoke, broccoli, cabbage, cauliflower, celery, lettuce, pepper, spinach, tomato, etc.)
- Berry crops (raspberry, strawberry)
- Tree crops (almond, walnut, pistachio)
- Field crops (alfalfa, corn)

CropManage has been extensively field trialed

- Artichoke
- Head lettuce
- Romaine lettuce
- Green cabbage
- Red cabbage



- Cauliflower
- Celery
- Strawberry
- Raspberry

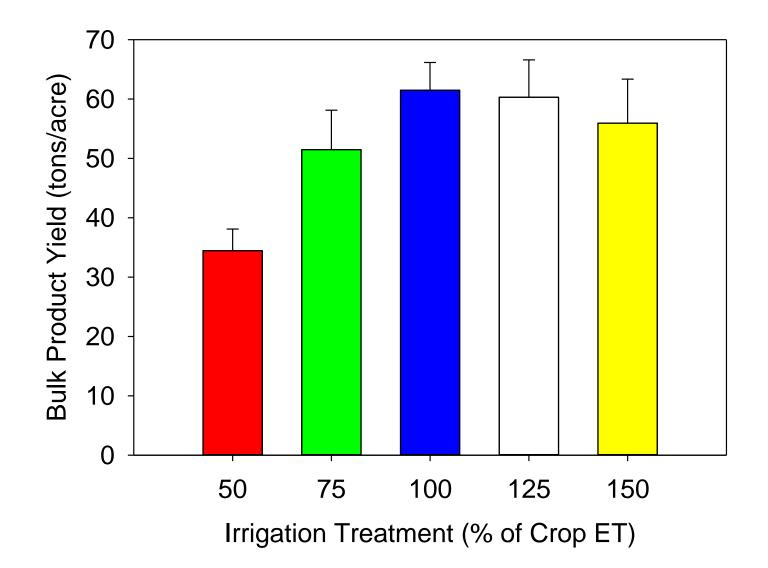


Irrigation treatments of 50% to 150% of recommended water

100% ET (Blue) 150% ET (Yellow)



Bulk yield was maximized with the 100% ET treatment (avg. of 2 years)

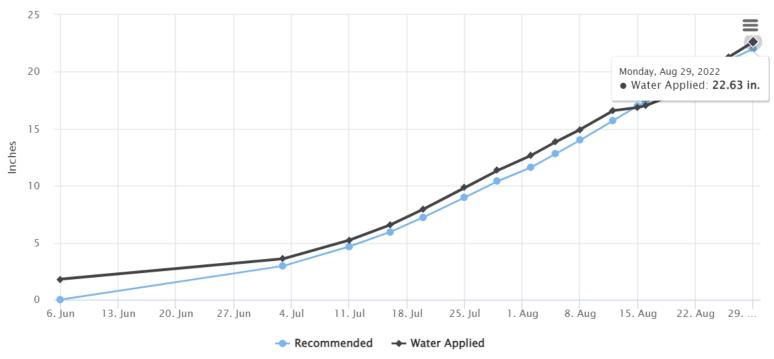


Grower validation of recommendations

✓ Celery

✓ Lettuce

- ✓ Processing tomato
- ✓ Green cabbage
- ✓ Strawberry

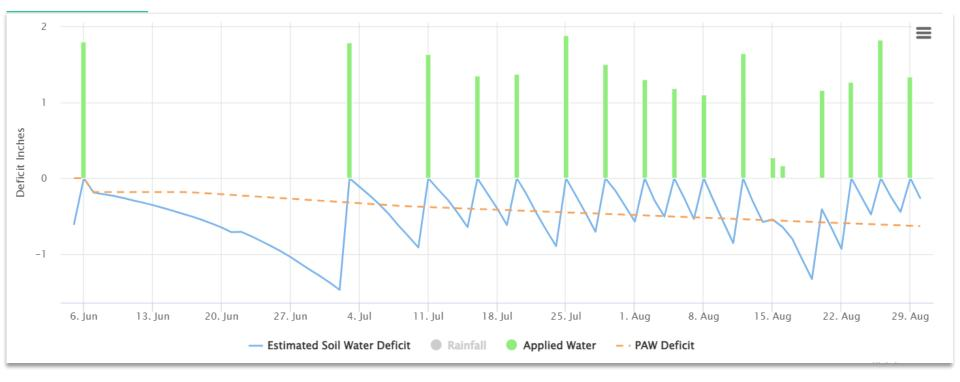


Highcharts.com

New or noteworthy features

- User interface is more intuitive and responds fast
- New commodities added (artichoke, Napa cabbage, carrot)
- Visualization of data improved
- Enhanced help section (tutorials, FAQ, enews)
- Export summaries of water and nitrogen use by ranch, commodity, and crop.
- Calendar view of events
- API has been improved to allow CM to interface with other software

Soil Water Balance Visualization



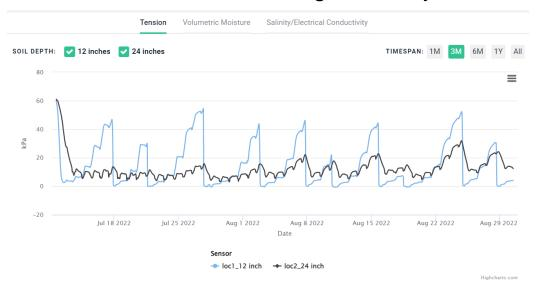
Enhanced field monitoring capabilities





Soil moisture data display

Tensiometer readings in celery



Volumetric soil moisture in a vineyard



Sensor			
- loc 1-12 inch	→ loc 1-24 inch	- loc 1-36 inch	+

loc 1-48 inch



Clientele interest

(since 2018)
> 7200 soil samples
> 10,000 Fertilizer recommendations
> 35,000 Irrigation recommendations

How are Clientele using CropManage?

- Irrigation scheduling
- Nitrogen fertilizer management
- Seasonal estimates of crop water use or needs
- Regulatory compliance (record keeping)
- Training students
- Research trials

Tool to help growers and farm managers with irrigation and N management

- Assess current water and N management practices and identify areas for improvement
- Experiment with strategies to improve management
- Training farm staff on irrigation and N management



Looking Ahead

- Additional commodities

 (vineyards, Asian vegetables, tree and agronomic crops)
- Augment algorithms (leaching, soil mineralization, organic
 fertilizers)
- CropManage help (tutorials, FAQ, videos)
- Interface with OpenET and forecasted ET
- Task management

How to learn more:



- Attend a CropManage Workshop
- Targeted trainings
- Help links and comments
- CropManage hotline 831-759-7377