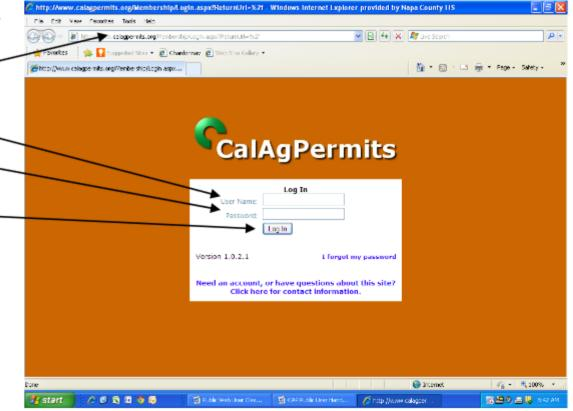
# Cal Ag Permits

Willo Vieira

Plumas-Sierra Counties Agricultural Commissioner

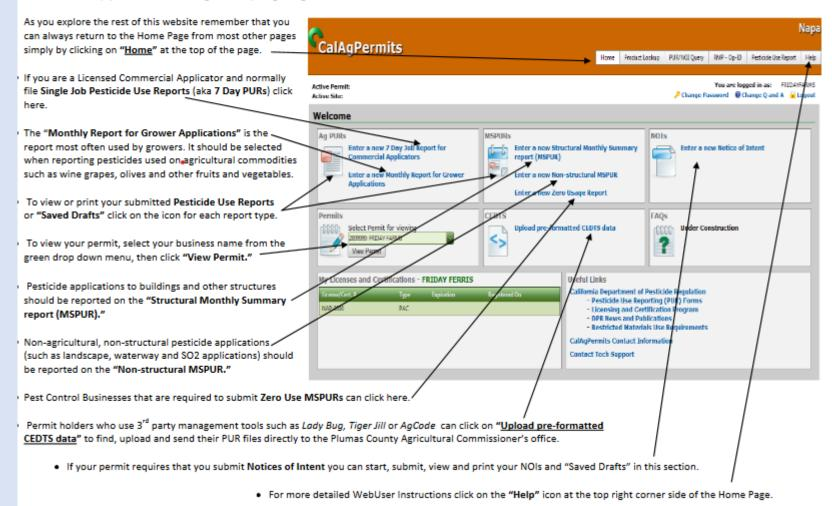
#### Logging In To Your Account:

- Using your computer and web browser, navigate to the CalAgPermits web site at http://www.calagpermits.org
- Enter your "<u>User Name</u>" and "<u>Password</u>" in the boxes provided.
- Then click "Log In"\_
- From here you will be taken to the Home Page, which is the central location of the website.
- On the next page of this handout we will take a look at the Home Page and explore some of the most important and commonly used features of the CalAgPermits Web-User system.



#### Navigating the Home Page:

The Home Page is the most important and frequently used page on the CalAgPermits website. From here you can access all of the primary features of the system. This overview will help you take full advantage of everything CalAgPermits has to offer.



- Start at the top of the page and fill in all of the orange boxes. Most of the green boxes are optional.
- If a box has a small arrow (v), you <u>must</u> select (click on) your correct information from the drop down menu. You can also type information into the box to limit your options, then select the correct entry.
- Start by selecting your "Operator ID/ Permit #" from the drop down menu. Many of the grey fields such as "Operator" and "Address" will be populated automatically with information from your permit.
- Type or use the calendar icon to fill in your first "Application Date" and "Time" for the month. The "Report Month/ Year" field will be filled in automatically.

						Submit Report	Save Draft	Cancel
Oper	nator ID/ Perm	nit # Type a c	ode or name			Document #	uto Assigned	
R	leport Month	саг ии / үү	mr.			Nursery	1	
Operator (Brower	-	County 28 Napa		Address		City		Zip Cor
Section 1		Kange	Base & Meridian	Location		1	Planted Area/Uni	ta
						Code		
Line #:		$\nearrow$						
	entification Nu	mber			Bio	ck ID opt -		
Site Ide	entification Nu			2	Bio Treated Area -	ck ID cpt -	oose one	
Site Ide	Commodity Tre	eated			Treated Area -	units ch	cose one	

pe filled in automatically.

- Once all of the required information has been filled in, you need to save each line by clicking on one of the three white "Save Line" buttons.
- If the line is not filled out completely or it has obvious errors, an error message will pop up. Always follow the prompts and correct mistakes before saving the line. Uncorrected mistakes result in automatic drafts.
- Saved lines will appear in the lower green area. From there the lines can be Edited or Deleted before the report is submitted.
  - Be sure to include your name and date of submission.
- Each time you click a **"Save Line"** button, the program begins filling out a new line for you. Once you have filled out and saved every line of the report click **"<u>Clear Line</u>."**
- Once all of the lines have been correctly added to the form, send the completed report to Plumas County as an official document by clicking "<u>Submit.</u>" The report will also be saved automatically and available for you to review at anytime.
  - NOTE: If you are not finished with the report and want to continue working on it at a later time, click "<u>Save Draft</u>." Remember, however, this does NOT submit the report to the County. You will have to go back and do that later.

Save Line - New Date Save Line - New Product Save Line - New Site/Date Clear Line Product Name Appl. Total Used / Ur Date/Time Applied Site ID Commodity Treated Planted / Treated / 29143-01 GRAPE, 0.5 ACRES 7969-61-AA Edit Delete 1/17/2012 4:00 PM 4C-1 SULFUR DF 1 Pounds ACRES WINE . ROUNDUP SUPER 29143-0: GRAPE, WIME 0.5 ACRES Edit Delete 1/12/2012 7:00 AM 4C-1 0.5 ACRES 289-2654 CONCENTRATE G 2 Ounce WEED & GRASS KILLER 1 Report Prepared By: Save Draft

#### So.....

# That's great, but it never works for me when I do it.

Let's do one together.

## **Getting Started**

- Your spray log book.
- The EPA Registration Number for each pesticide used.
- The CA EPE Registration Number for each pesticide used.
- Yes! You need to report restricted materials, non-restricted materials, organic materials and adjuvants.
- A copy of your permit so you have the site names and correct number of acres.
- Find you user name and password.
- Acquire the CalAgPermits website. <u>www.calagpermits.org</u>

#### The Log-in Page



Need an account, or have questions about this site? Click here for contact information.

### Call Us!

- If you don't have a user name.
- If you have forgotten your user name.
- If you have forgotten your password.
- If you get locked out!

#### Your Home Page

alAgPermits						y Dept. of Agric
alAgPermits				Home Product Loo	cup PUR/NOI Query RMP - Op	o-ID Pesticide Use Report
e Permit: e Site:						u are logged in as: vie @ Change Q and A 🔒
lcome						
) PURS Enter a new 7 Day Job Report for Commercial Applicators Enter a new Monthly Report for Grower Applications	MSPURS Enter a new Structural Monthl Enter a new Non-structural M Enter a new Zero Usage Report	SPUR	NOIS	Enter a new Notice (	of Intent	
Select Permit for viewing Type a code or name View Permit	CEDTS Upload pre-formatted CEDTS of	iata	Help an	d Training Training Videos		
Licenses and Certifications - Willo Vieira		My PUR/NOI Activity				
cense/Cert. # Type Expiration	Registered On	Show Activity				
29633 QAC 12/31/2021		Report Type	Drafts	Submitted	County Entered	Sent to DPR
		Ag. Job Reports	View	View	View	View
		Ag. Monthly Reports MSPURs	View	View	View	View
		NOIs	View	View View	View View	View
			view	view	view	
seful Links alifornia Department of Pesticide Regulation - Pesticide Use Reporting (PUR) Forms - Licensing and Certification Program - DPR News and Publications - Restricted Materials Use Requirements lick here for county contact information to update your pest control business ontact Tech Support	registration					

#### This is the section you want to use

#### Welcome

Ag PURs

Enter a new 7 Day Job Report for Commercial Applicators

Enter a new Monthly Report for Grower Applications

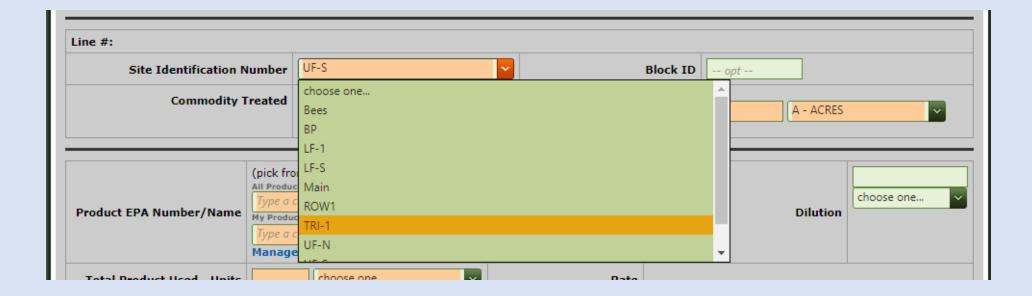
#### The Full View

tive Site:							🔑 Change			ged in as: ge Q and A	vieirara 🔒 Log
Ionthly Pesticide Use Report Status: ubmittal Status:	Report	t - Prod	uction Ag G	rowers/0	perators	only				Tin	ne Stam
			Submit F	Report Sa	ave Draft	Cance	el				
Operator ID/ Pe	ermit #	Туре а со	ode or name		<b>`</b>		Documen	t # Auto	Assigned		
Report Mont	h/Year	5 / 2022									
Operator (Grower) Willo Vieira			ounty Dept.	Address 317 South	Mill Creek	Road	City Quincy			<b>Zip 0</b> 959	
Section Township	Range	•	Base & Meridian	Location			-	Pla	anted Area/	Units	
ine #:		- choose	one								
Site Identification Commodity			d prior to plantin		<u>×</u>	Treated A	Block ID c	pt	A - ACRES		~
Commodity	e (pick f All Proc Type My Pro Type	from eithe	d prior to plantin r list below) name name			Treated A	rea - Units	pt	A - ACRES	choose on	<b>2</b>
Commodity	(pick f All Prov Type My Pro Type Mana	from eithe ducts a code or n ducts a code or n ge My Pro	d prior to plantin r list below) name name	g 🗋			rea - Units	pt		choose on	2
Commodity	(pick f All Prov Type My Pro Type Mana s	from eithe ducts a code or m ducts a code or m ge My Pro-	d prior to plantin r list below) name name oducts			ys Re-entry Rate	rea - Units			choose on Clear Line	

## The Easy Part

Active Permit: Active Site:							🔑 Change Passv		are logged in as: Change Q and D	
Monthly Pe Report Sta Submittal Sta	atus:	Report - Prod	uction Ag G	rowers/Opera	itors on	ıly			т	ime Stamp:
			Submit F	Report Save D	raft	Cancel				
	Operator ID/ Pe	rmit # 3207150	: Willo Vieira	~			Document #	Auto As	ssigned	
	Report Month	/Year 5 / 2022								
Operator (Gro	wer)	County		Address			City		Zip	Code
Willo Vieira		32 Plumas Co of Agriculture		317 South Mill (	Creek Ro	ad	Quincy		95	971
Section	Township	Range	Base & Meridian	Location				Plan	ted Area/Units	
Appl	ication Date / Ti	me <u>3/28/2022</u>		9:00 AM	Applica	ation Metho	d/Fume Code Gr	ound	~	

#### Site & Commodity Section



Site Identification I	Number UF-S		~	Block	ID opt		
Commodity	Treated 28045-0: R	ANGELAND	<b>~</b>	Tuesdad Auss III		A - ACRES	
	Code	Commodity			Show All	A - ACRES	×
	-						
	(pick fro	RANGELAND					
	All Produc						choose one
Product EPA Number/Name	Type a c					Dilution	choose one
·····,	Type a c						
	Manage						
Total Product Used - Units			<b>•</b>				

If you don't see your needed commodity in the drop down box call us as your permit will need to be updated.

#### The Pesticide Section

Line #:			
Site Identification N	Number UF-S	Block ID	opt
Commodity 1	Image: Preated Prior Content of the prior of th	Treated Area - Units	0.50 A - ACRES
Product EPA Number/Name	(pick from either list below) All Products Type a code or name My Products Type a code or name V Manage My Products	Days Re-entry -opt-	Dilution choose one
Total Product Used - Units	choose one 🗸	Rate	
Save Line - New Product	Save Line - New Date Save L	ine - New Site/Date Save Lin	e - Done Clear Line

Product EPA Number/Name	(pick from either lis All Products Garlon 4	st below)		 Dilutio	choose	one	~
Product EPA Number/ Name	EPA/CA Reg No.	Name			, m		
	464-554-AA	GARLON 4 HERBICIDE					
Total Product Used - Units	62719-40-ZA	GARLON 4 HERBICIDE					
Total Product Osed - Onits	62719-40-ZB	GARLON 4		-			
Save Line - New Product	62719-527-AA	GARLON 4 ULTRA			Clear L	ine	
Line V Date/Time App	l i				e Appl. Meth	Fume Code	Tota
No records to display.			▼Items 1-4 out of 4				
no records to display.							

#### Only use the registration number! Using the name can result in problems.

#### The Bottom Boxes Decoded

- Save Line New Product Saves your current work and allows you to enter another chemical for the same site and date.
- Save Line New Date Saves your current work and allows you to enter the same chemical on the same site on a different day.
- Save Line New Site/Date Saves your current work and allows you to enter a new site, date and chemical.
- Save Line Done Saves your current work, checks for errors and prepares the form for submittal.
- Clear Line Deletes Line

Print Copy and Edit Return to PUR List Start New Report														
	Operator ID/ Permit # 3207150 Document # WEB223397830													
	Report Month/Year 5 / 2022													
perator (Gro Villo Vieira	-	County 32 Pl of Agr	umas	County Dept. e		ddress 17 South Mi	ill Creek	I Creek Road Quincy				Zip Code 95971		
ection 9	Township 24N	Range 09E		Base & Meridian M		ocation RI-1: Triang	jle Field (	Orchard a	irea		Planted Area 3 ACRES	/Units		
ine 🗸	Date/Time App	lied S	ite ID	Commodity Tre	ated	Pre-plant	Total Planted / Units	Total Treated / Units	EPA	/ Calif. Reg. No. From Label	Product Name	Appl. Meth	Fume Code	T
	5/28/2022 1:00	PM TI	RI-1	4000-0: POME F	RUIT	No	2 ACRES	0.25 ACRES	7029	9-23-AA	AXXE BROAD SPECTRUM HERBICIDE	G		2
	5/28/2022 9:00	AM U	F-S	28045-0: RANGELAND		No	4 ACRES	0.5 ACRES	6271	9-40-ZA	GARLON 4 HERBICIDE	G		2

The finished product! You are done for the month.

## At Wits End?

- Call us (530)283-6365. Anyone in the office can assist with use reports.
- On the weekends or in the evening call me. If I have cell service, I can help over the phone. (530)251-7150.



<u>This Photo</u> by Unknown Author is licensed under <u>CC BY-NC-ND</u>

#### THE NOI

What is it? Who needs it? How to do it? Caution flags?

## What is it?

The Notice of Intent is a California Environmental Quality Act (CEQA) equivalent document. The Notice of Intent was established so you would not have to file a CEQA report every time you spray a restricted material. This saves you thousands if not millions of dollars. Please be very respectful of this privilege as it is under serious scrutiny at this time.

### Who needs it?

- Anyone who applies a California Restricted Material. Keep in mind that not all Federally Restricted Materials are California Restricted Materials. LambdaStar is an example of this.
- The most commonly applied restricted materials in this area are 2,4-D, 2,4-DB, Paraquat, Dicamba, zinc phosphide, aluminum phosphide, and strychnine.
- When in doubt call us! (530) 283-6365

#### How to fill it out.

- Start at the top of the page and fill in all of the orange boxes. Many of the green boxes are optional.
- If a box has a small green arrow, you Notice of Intent can click on it and select your Report Status: Submittal Status: information from the drop down Submit Report Save Draft Cancel menu. Click the arrow for "Operator ID/ Permit #" Operator ID/Permit # Applicator License/Name and select your information.-Date/Time of Proposed Supervised By Applicati in Number Block-ID Nursery • Enter the "Date/Time of Proposed Application." Commodity to be Treated Document # code or nam Proposed Treated Area - Units Days Reentry A - ACRES As you select items from the drop Application Method/Fume Code **Days Pre-Harvest** choose one... down menus and type in your Environmenta information many of the other fields Changes/Comments ("Permittee/ Property Operator," etc.) Permittee/Property Operator Operator ID/Permit Number Document # will be populated automatically with App Method/Fume Code Applicator information from your permit. County Section Rance Meridian 28 Napa Site Identification Number Site District (If Applicable) **Display Area - Units**  You must include the "Pesticide" Location Block ID (If Applicable) Nursery Product" (w/ EPA #) and the "Rate of Date/Time of Proposed Application Proposed Treated Area - Unit Commodity to be Treated Application." Days Pre-harvest Applied/Supervised By Reviewed By - Date/Time Benentry Once all of the required information oproved/Depled atal Changes/Comments has been filled in, you need to save each line by clicking on the "Save Line" Pesticide Product Total Product Used - Units Line # Rate of Application Quantity Treated - Units choose one... button. choose one... 💌 choose one... 😒 Target Pest Dilution - Units choose one. • If the line is not filled out completely choose one... or has obvious mistakes, an error Save Line Clear Line

- If the line is not filled out completely or has obvious mistakes, an error message will pop up. Always follow the prompts and correct mistakes before saving the line. Uncorrected errors result in automatic drafts.
- Saved lines will appear in the lower green area. From there the line can be Edited or Deleted before the NOI is submitted.
  - Be sure to include your name and date of submission.

choose one...

Save Line Clear Line

Total Product Used

Submitted By:

Date/Time:

Target Pest

Submit Report Save Draft Cancel

- Once all of the lines have been correctly added to the form, and you are ready to send the completed NOI to Plumas County as an official document, click <u>"Submit Report.</u>" The notice will also be saved automatically and available for you to review at anytime.
  - NOTE: If you are not finished with the report and want to continue working on it at a later time, click "<u>Save Draft</u>." Remember, however, this does NOT submit the report to the County. You will have to go back and do that later.

## Caution Flags!!!!!

These are items that can result in denial of your NOI.

- Submitted in under 24 hours from your date and time of application. These are flagged directly to our email this year. Will probably be extended to 48 hours in 2023!
- Use of a chemical not registered in California. Be especially cautious if you are buying from Nevada!
- Chemical not on your list of chemicals submitted to the schools.
- Chemical not on your permit.
- Chemical not listed on your application site.

#### **Good News**

# Once you have submitted your NOI you have 4 days in which to complete your spraying!

#### Have a Question??

Contact us – (530) 283-6365. Anyone on the office can help you.

If I am within cell service you can contact me on weekends and in the evenings. (530) 251-7150.

# Cal School Notify

Schools Requirements

California has adopted regulations that address agricultural pesticide applications near public K-12 schools and licensed child day care centers (collectively referred to as schoolsites). These regulations provide minimum distance standards for certain agricultural pesticide applications near schoolsites and require annual notifications to schoolsites. The goal is to reduce the chances of unintended pesticide exposure to children and increase communication between growers, County Agricultural Commissioners, and schoolsites



These regulations apply to **ALL PESTICIDES**!!!!!!

Does it apply to Restricted Materials? **YES!** Does it apply to Non-Restricted Materials? **YES!** Does it apply to Certified Organic Pesticides? **YES!** 

If your spray site falls within a school buffer zone your must notify the school of any and all pesticides used.

#### DO YOU FARM NEAR A SCHOOL OR DAYCARE CENTER?

#### DPR's best practices for compliance with Pesticide Use Near Schools regulation if all or a portion of your fields fall within a school buffer zone

California's Pesticide Use Near Schools regulations include application restrictions for pesticide use occurring within a quarter mile of public K-12 schools and many licensed child day care facilities.

The regulations also include specific reporting requirements. This data is reflected in the Department of Pesticide Regulation's annual Pesticide Use Reports, which are an important tool for DPR to track compliance with the schools regulations, and also help ensure transparent communication to the public.

However, tracking both compliance and gathering accurate data on the use of pesticides near schoolsites can be challenging when fields fall only partially within the schoolsite buffer zone. Here are tips for pesticide use reporting for fields near schoolsites.

Ensure you are in compliance with Pesticide Use Near Schools regulations. For detailed information, see DPR's website: https://bit.ly/3qNed7y

For fields that fall partially within a buffer zone, consider obtaining a separate Site ID for the portion of the field within the buffer to allow more pest control options for the portion of the field outside the buffer zone.

2

Submit accurate Pesticide Use Report information, especially application start and end times for sites within a schoolsite buffer zone.

3

1/4 MILE

- Pesticide application restrictions will apply Monday through Friday, from 6:00 a.m. to 6:00 p.m., within a specified distance of a schoolsite:
  - Two types of restriction distances: ¼ mile (1,320 feet) or 25 feet, depending on the type of application equipment used and type of pesticide applied (some application types are prohibited by labels or do not occur)

Application	Minimum Dis	tance to Scho	olsite by Equip	ment and Pesticide Type
Equipment Type	Dust	Fumigant	Granule	All Other Pesticides
Airblast Sprayer	1/4 mile	Prohibited	Doesn't occur	¼ mile
Aircraft	1/4 mile	Prohibited	1/4 mile	¼ mile
Backpack Sprayer	¼ mile	Prohibited	None	None*
Bait Station	None	Prohibited	None	None
Ground-Rig Sprayer	¼ mile	¼ mile	None	25 feet
Hand Pump Sprayer	¼ mile	¼ mile	None	None
Soil Injection	None	¼ mile	None	25 feet
Sprinkler Chemigation	Doesn't occur	¼ mile	Doesn't occur	¼ mile
All Other Equipment	¼ mile	¼ mile	None	25 feet

\*Backpack sprayers that incorporate an airblast sprayer to apply "other" pesticides are prohibited within ¼ mile.

 Exceptions to application restrictions: The prohibitions do not apply if school classes are not scheduled for the day of application or the child day care facility is closed during the entire day of the application. This allows applications during the day on holidays and school breaks

## Whose responsibility is it?

- It is the agricultural grower/applicator's responsibility to see that the annual reporting is completed.
- It is the agricultural grower/applicator's responsibility to maintain and update the report as needed during the season. This should occur 48 hours before the application of a pesticide that was not included on the original list submitted.

#### Need Help???

Call us! We are here to help you through the process. Once you have done it a few times it becomes less intimidating.

(530) 283-6365