Association of Frequency of School Meal Consumption and Student Dietary Intake during COVID-related School Closures

Kaela Plank¹, Amanda Linares^{1,2}, Sridharshi C. Hewawitharana¹, Gail Woodward-Lopez¹

Abstract #P005-24-22

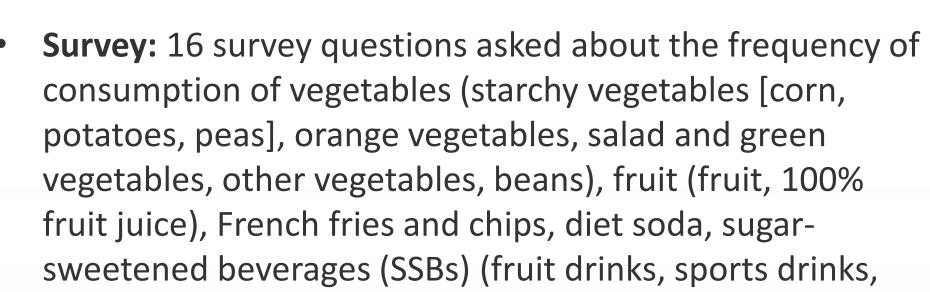


Objectives

- 30 million U.S. children participate in the National School Lunch Program (NSLP) and 15 million participate in the National School Breakfast Program (NSBP). The NSLP and NSBP play a critical role in supporting child nutrition security, and adequate nutritional status is linked to proper immune function, which guards against diseases like the coronavirus 2019 (COVID-
- In California, nutrition insecurity among households with children has increased since the start of the COVID-19 pandemic and related school closures.^{7,8}
- Programs like CalFresh Healthy Living (CFHL) the Supplemental Nutrition Assistance Program Education (SNAP-Ed) in California— can help address nutrition insecurity.
- This study describes:
 - The dietary intake of students at CFHL-eligible (≥ 50% of the student population eligible for Free and Reduced Price Meals (FRPM)) schools during COVID-19-related school closures.
- 2. The association between school meal consumption and dietary intake.

Methods





Design: An observational, cross-sectional study of 4th and

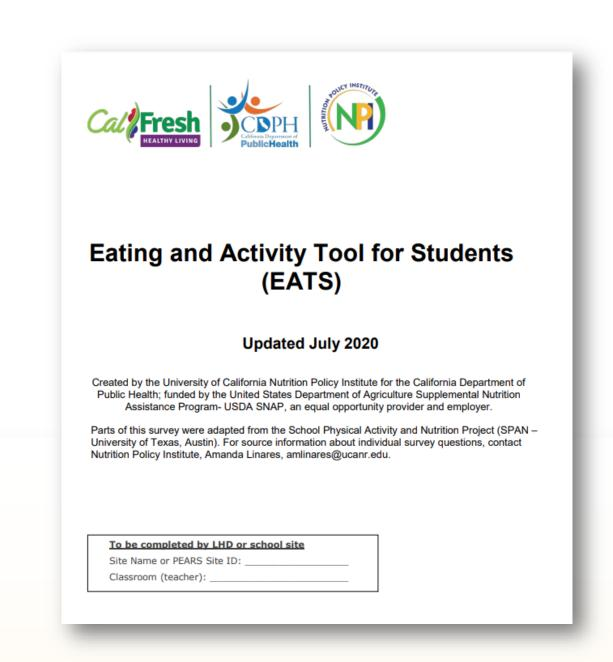
5th grade students (n=3,317) from CFHL-eligible school

California, conducted from October 2020 to May 2021.

and school-based afterschool sites (n=67) throughout

regular soda, energy drinks, sweetened coffee and tea, flavored milk), and water in the past day.

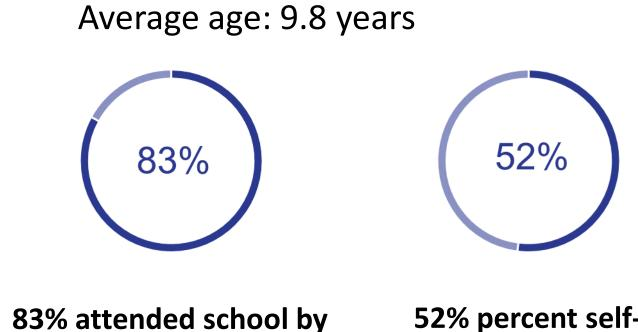
Analysis: Descriptive statistics were generated. Multilevel Poisson regression models, adjusting for student age, race/ethnicity, sex, method of attending school the past day, school proportion of students eligible for FRPM, and accounting for clustering by school were conducted to assess the association between number of school meals consumed and student dietary intake frequencies.

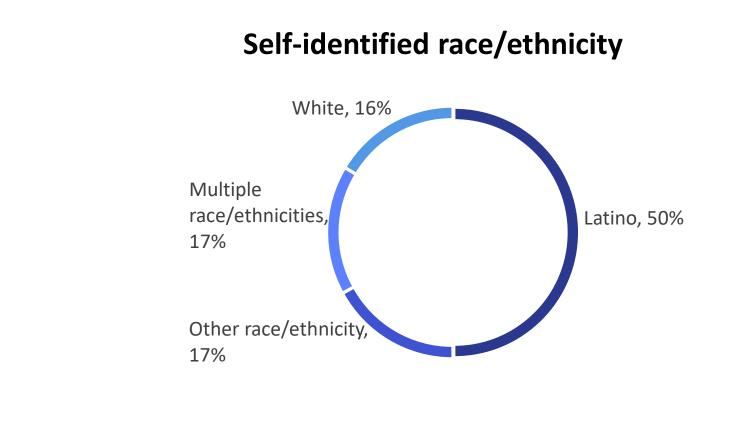


Results

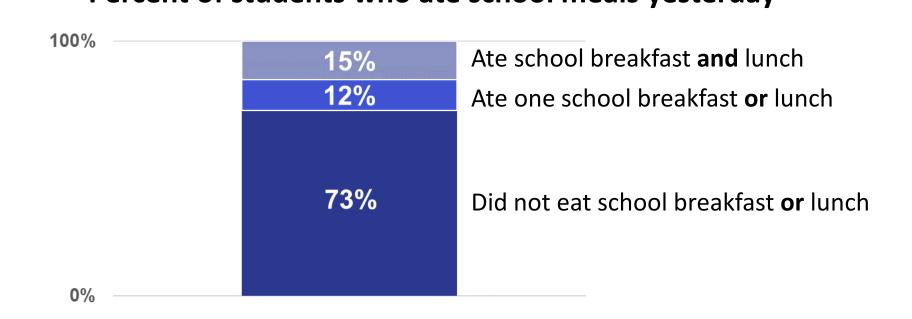
distance learning only

Student Characteristics (n = 3,317):

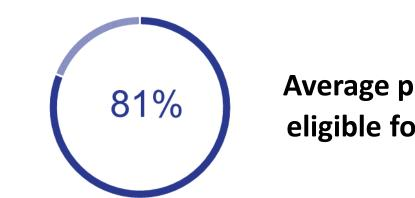




Percent of students who ate school meals yesterday



School Characteristics (n = 67):



Average percent of students eligible for FRPM at schools

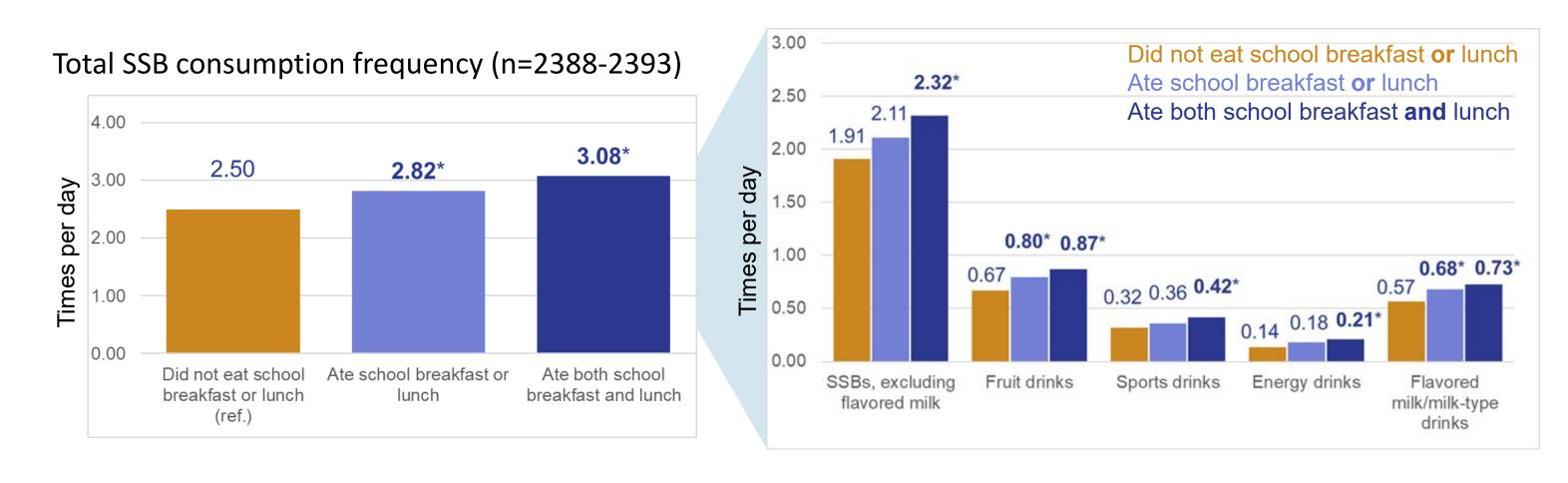
identified as female

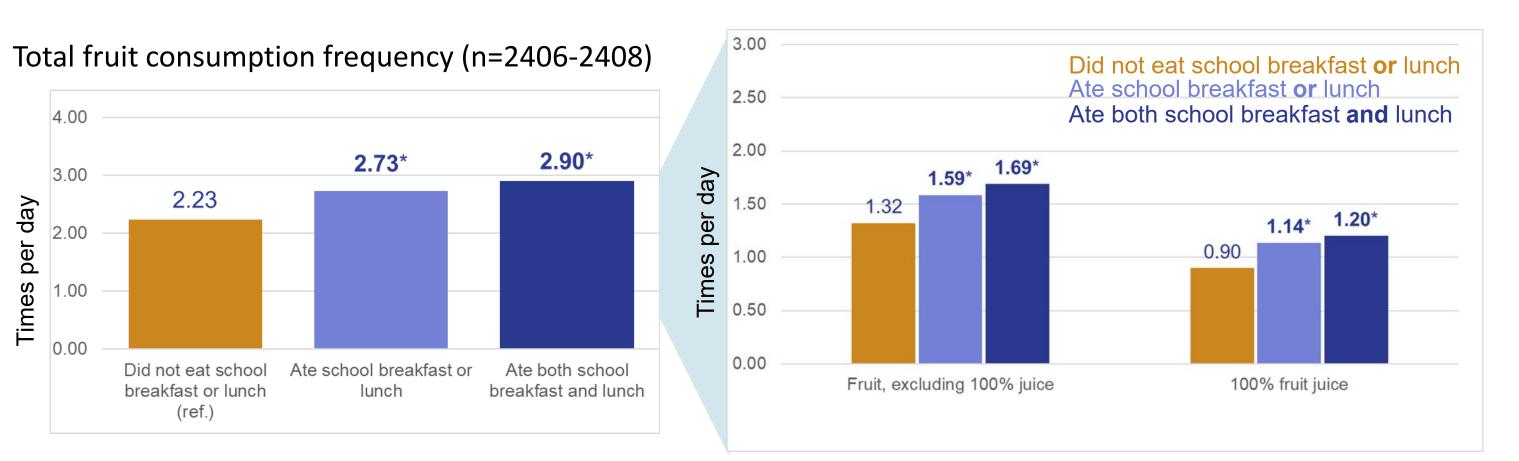
Conclusions

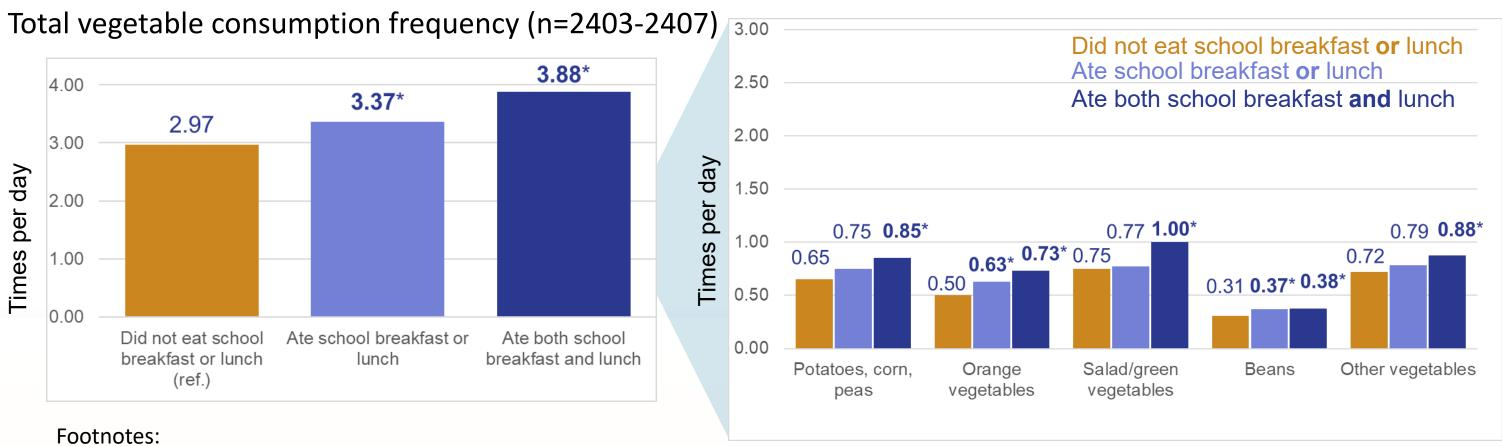
The Dietary Guidelines for Americans (DGA) recommend 9–13-year-olds eat 1.5 to 3 cups of vegetables and 1.5 to 2 cups of fruit per day. Our data show students ate fruit 2 to 3 times per day and vegetables 3 to 4 times per day. Though not straightforward to equate cups/day to times/day, we infer our student population has room for improvement. The frequency of total SSB consumption is also of concern given the DGA recommendation to limit added sugar intake to less than 10% of total energy per day. Our data show students consume SSBs 2.5 to 3 times per day, which indicates they are a significant contributor to total added sugar intake.⁹

This study is one of the first to look at the association between school meals and dietary intake during COVID-19 school closures. While our findings support the contribution of school meals to student fruit and vegetable consumption during COVID, they also suggest more work is needed to reduce SSB intake. Future health, safety, and environmental concerns may impact students' ability to attend school as normal, and as a result, schools must be prepared for when conditions force them to modify meal service. Understanding the impacts of modified school meals on the overall diet is key to ensuring access to healthy options both at home and in school, an area addressed by CFHL efforts.

Adjusted mean intake frequency in the past day, by number of school meals consumed in the past day







- * Indicates adjusted mean is significantly different from reference group. "Did not eat any school meals" is the reference group.
- ¹ No statistically significant associations were found in water, regular soda and sweetened coffee/ tea drink consumption between students that did not eat school meals and students that ate school breakfast or lunch or students that ate both breakfast and lunch.

- 1. United States Department of Agriculture. The National School Lunch Program. 2017. Updated November 2017. Accessed January 27, 2022. https://fns-prod.azureedge.us/sites/default/files/resource-files/NSLPFactSheet.pdf 2. United States Department of Agriculture. The National School Breakfast Program. 2017. Updated November 2017. Accessed January 27, 2022. https://fns-prod.azureedge.us/sites/default/files/resource-files/SBPfactsheet.pdf 3. Antwi J. Appiah B. Oluwakuse B. Abu BA. The Nutrition-COVID-19 Interplay: a Review. Current Nutrition Reports, 2021;10(4):364-374, doi:10.1007/s13668-021-00380-2
- 4. Rodriguez-Leyva D, Pierce GN. The Impact of Nutrition on the COVID-19 Pandemic and the Impact of the COVID-19 Pandemic on Nutrition. Nutrients. 2021;13(6). doi:10.3390/nu13061752 5. Childs CE, Calder PC, Miles EA. Diet and Immune Function. Nutrients. 2019;11(8):1933. doi:10.3390/nu11081933
- 6. James PT, Ali Z, Armitage AE, et al. The Role of Nutrition in COVID-19 Susceptibility and Severity of Disease: A Systematic Review. The Journal of Nutrition. 2021;151(7):1854-1878. doi:10.1093/jn/nxab059 7. Feeding America. State-By-State Resource: The Impact of Coronavirous on Food Insecurity. Updated March 29, 2021. Accessed January 27, 2022. https://feedingamericaaction.org/resources/state-by-state-resource-the-impact-of-coronavirus-or
- 8. Blumenberg E, Pinski M, Nhan L, Wang M. Regional differences in the impact of the COVID-19 pandemic on food sufficiency in California, April-July, 2020: Implications for food programs and policies. Public Health Nutrition. 2021; 1-9. U.S. Department of Agriculture and U.S. Department of Health and Human Services. Dietary Guidelines for Americans, 2020-2025. 9th Edition. December 2020. Available at DietaryGuidelines.gov.









