CropManage Irrigation and Nitrogen Management Decision Support Tool



Acknowledgements:

- UCCE Advisors and Specialists
- CDFA-Fertilizer Research Education Program
- UC Division of Agriculture and Natural Resources
- Growers and Shippers

Drivers for better management of water and nitrogen



OPTIMIZING YIELD AND QUALITY



WATER QUALITY REGULATIONS



SUSTAINABLE GROUND WATER MANAGEMENT ACT



SUSTAINABILITY METRICS

Water quality regulations in California are becoming stricter and will require improvements in water and nitrogen management

Table C.1-2. Time Schedule for Nitrogen Discharge Targets and Limits

Compliance Pathway 1 AFER + C x ACOMP + AIRR - R =	Compliance Pathway 2	Year	Target or Limit
500	A _{FER} + C x A _{COMP} = R	2022	Target
400		2024	Target
300		2026	Limit
200		2030	Limit
150		2035	Limit
100		2040	Limit
50		2050	Limit

Note: All units are in pounds of nitrogen per acre per year and represent all crops grown and harvested on the entire ranch.

A_{FER} is the amount of fertilizer nitrogen applied in pounds per acre.

C is the compost discount factor used to represent the amount of compost nitrogen mineralized during the year that the compost was applied.

ACOMP is the total amount of compost nitrogen applied in pounds per acre.

AIRR is the amount of irrigation water nitrogen applied in pounds per acre.

R is the amount of nitrogen removed from the field through harvest, sequestration, or other removal methods, in pounds per acre.

Account for all sources of nitrogen


- Residual mineral N in soil (Nitrate and ammonium)
- N in irrigation water
- Nitrogen mineralization from soil, amendments, and previous crop residues

soil water crop residue

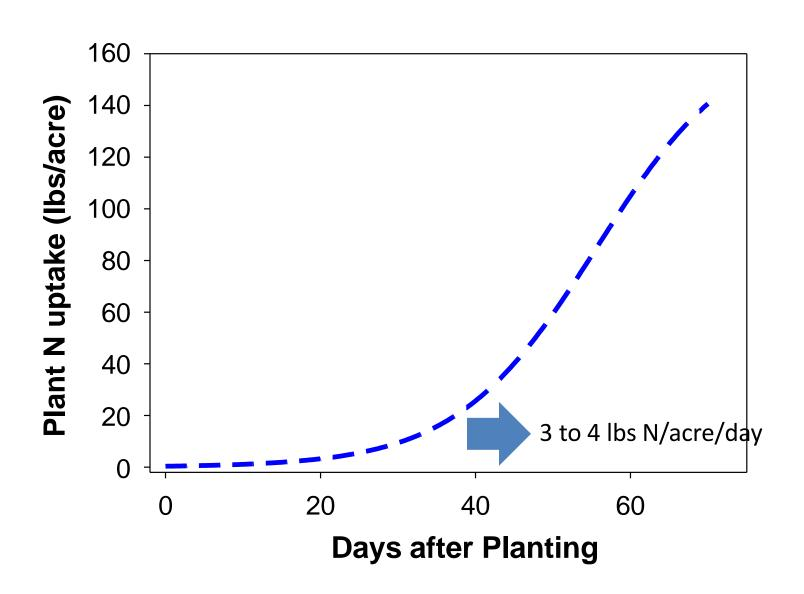








Match N fertilizer applications with crop uptake



Various Approaches to Irrigation Scheduling

Weather (ET)-based

Plant-based

Soil-based







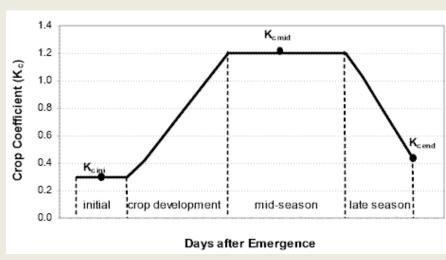
Weather-based irrigation scheduling




Converting Reference ET to Crop ET:

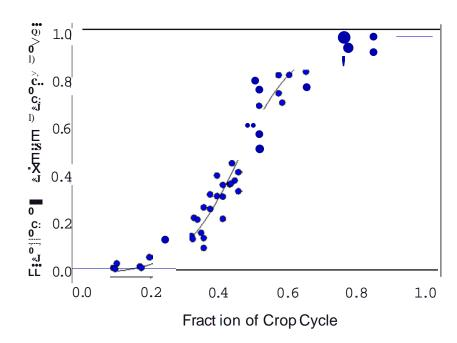
$$\mathbf{ET_{crop}} = \mathbf{ET_{ref}} \times \mathbf{K_{crop}}$$

K_c can vary from 0.1 to 1.2









But getting from a crop coefficient to how long to irrigate requires a few steps:



Calculate Crop ET since the last irrigation



Adjust for application uniformity



Adjust for leaching fraction and crop development stage



Convert to hours based on system application rate

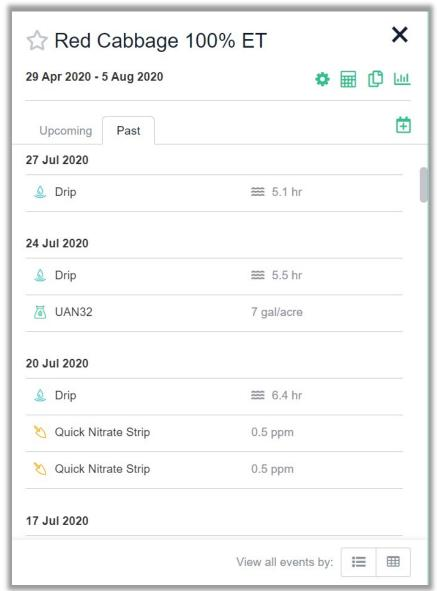
On-farm challenges in implementing field specific water and nitrogen recommendations

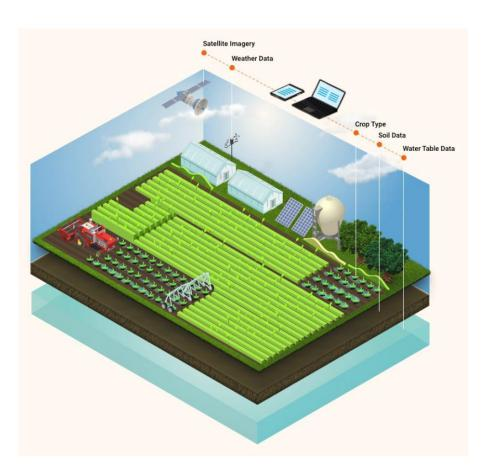
- ✓ Calculations are time consuming
- ✓ Multiple fields to manage and track
- ✓ Other decisions and activities to coordinate





CropManage: Online irrigation and nitrogen management decision support





cropmanage.ucanr.edu

What CropManage does:

- ✓ Provides site-specific recommendations for irrigation and nitrogen management based on soil type, climate, crop type, and crop development stage
- ✓ Uses science-based algorithms for developing recommendations
- ✓ Maintains records on water and nutrient management (export for regulatory compliance)



Steps to Using CropManage

- 1. Open web browser to cropmanage.ucanr.edu
- 2. Establish user login (free)
- 3. Set up a ranch
- 4. Add a planting
- 5. Enter soil tests, fertilizer, or irrigation events

CropManage Background

- CM platform launched in 2011
- >2500 users
- Field trial tested during the past 8 years
- Free to use (no equipment needed)
- Web browser application
- Strict privacy/data security protocols
- Recently adapted for perennial crops


Crops currently supported

 Vegetables (artichoke, broccoli, cabbage, cauliflower, celery, lettuce, pepper, spinach, tomato, etc.)

 Berry crops (raspberry, strawberry)

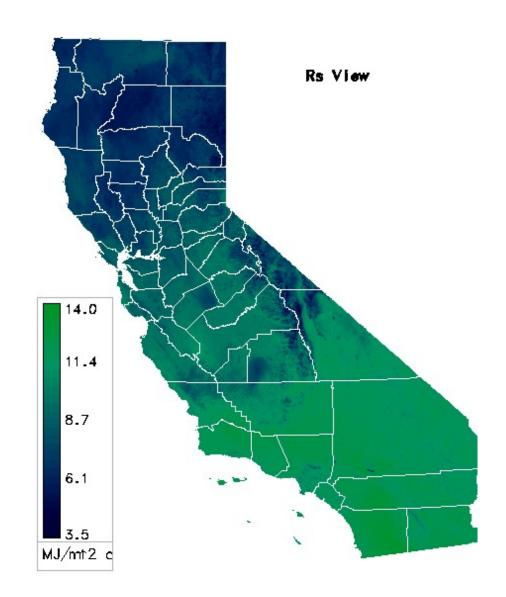
Tree crops (almond, walnut, pistachio)

Field crops (alfalfa, corn)

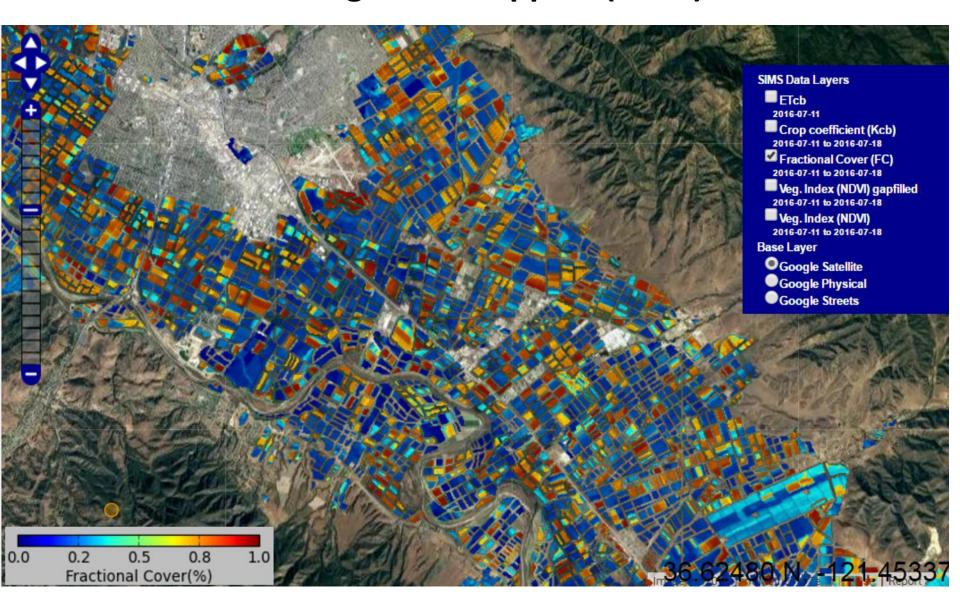


CropManage reference ET data

- Includes 150 CIMIS stations
- Option to use multiple stations
- Spatial CIMIS option
- Historical ETo data (for future irrigations)
- Access to OpenET coming



CropManage interfaces with Satellite Irrigation Management Support (SIMS)



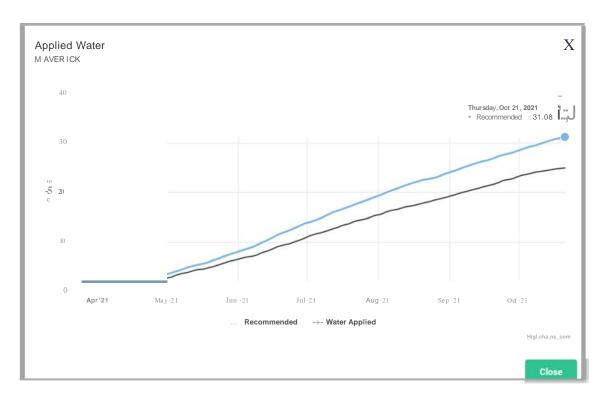
Satellite data can be used to confirm canopy development model



CropManage can be used to monitor irrigation and soil moisture









CropManage has been extensively field trialed

- Artichoke
- Head lettuce
- Romaine lettuce
- Green cabbage
- Red cabbage

- Broccoli
- Cauliflower
- Celery
- Strawberry
- Raspberry

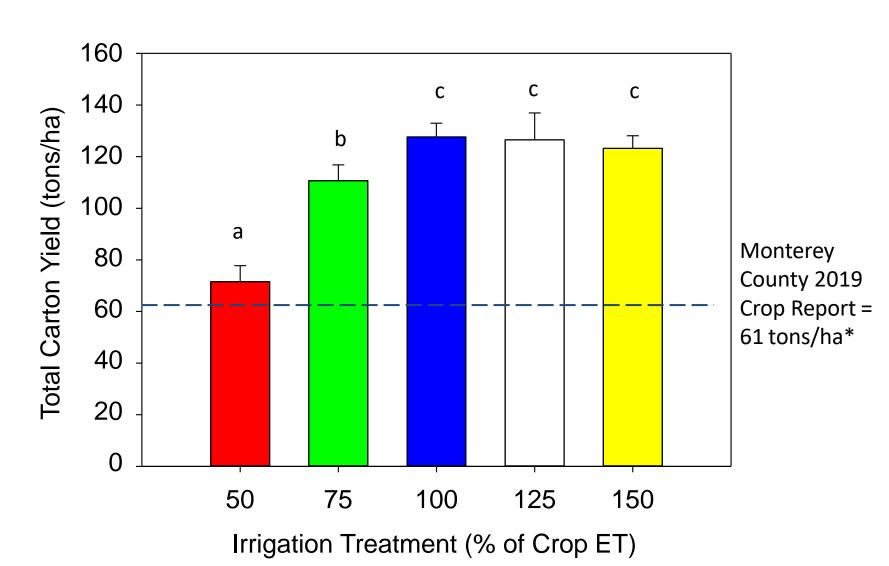
Irrigation treatments of 50% to 150% of recommended water

100% ET (Blue)

150% ET (Yellow)



Carton yield was maximized with the 100% ET treatment



Clientele interest

(since 2016)

- > 9200 soil samples
- > 14,000 Fertilizer recommendations
- > 59,000 Irrigation recommendations



How are Clientele using CropManage?

- Irrigation scheduling
- Nitrogen fertilizer management
- Training farm staff on irrigation and N management
- Seasonal estimates of crop water use or needs
- Regulatory compliance (record keeping)
- Training students
- Research trials



- Additional commodities (vineyards, Asian vegetables, carrots, agronomic crops)
- Visualization tools (soil water balance, applied vs recommended water and fertilizer)
 - CropManage help (tutorials, FAQ, videos)
 - Improve compatible with farm management software
- Task management

Summary

- CropManage repackages UC research into simple to use decision support tools
- CropManage is designed to support growers and crop consultants in water and N management decisions.
- •UC is pursuing opportunities for expanding CM to additional commodities and add new features and data sources.

How to learn more:



- Attend a CropManage Workshop
- Targeted trainings
- Help links and comments
- CropManage hotline 831-759-7377



CropManage Hands-on Workshop

Bringing Irrigation and Nutrient Management Decision-Support Tool to the Field

Date: Wednesday, January 26, 2022

1pm - 5pm

Location: University of California Cooperative Extension-Stanislaus County

Harvest Hall, Room E

3800 Cornucopia Way, Modesto, CA 95358

- Learn how to use CropManage to support irrigation and nutrient management decisions and record-keeping for your crops
- Learn about the latest updates to CropManage