

How to Put Today's Information to Use:

Finding your Bob

Cheryl Miller



Practical Planning & Implementation



- common wisdom -



How can I reduce my camp's risk from wildfire?



1 Start with Partners









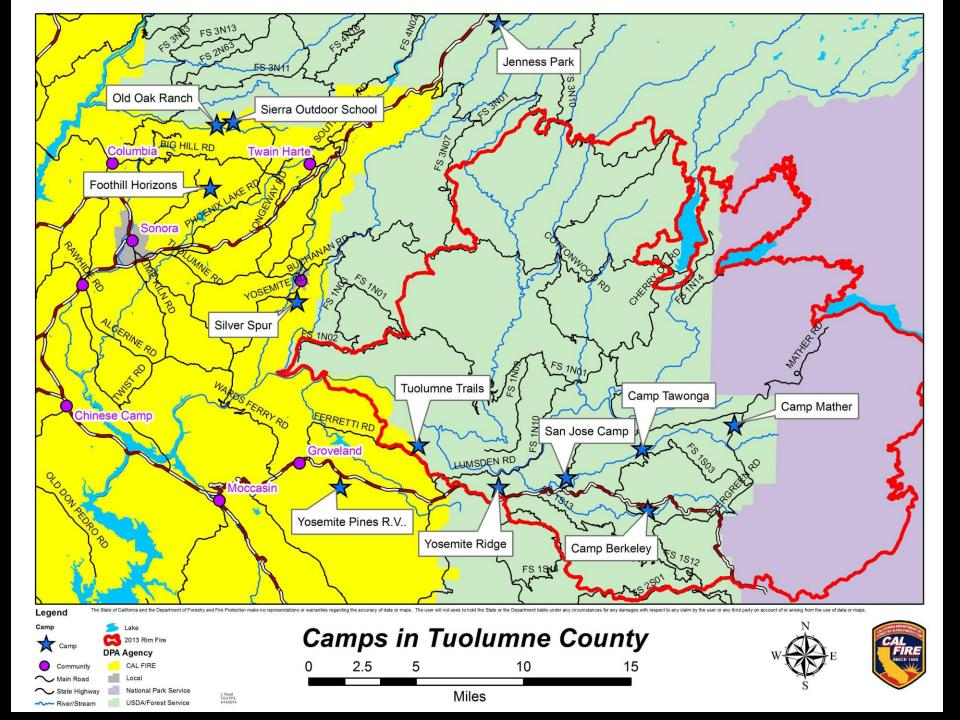






Find your Bob







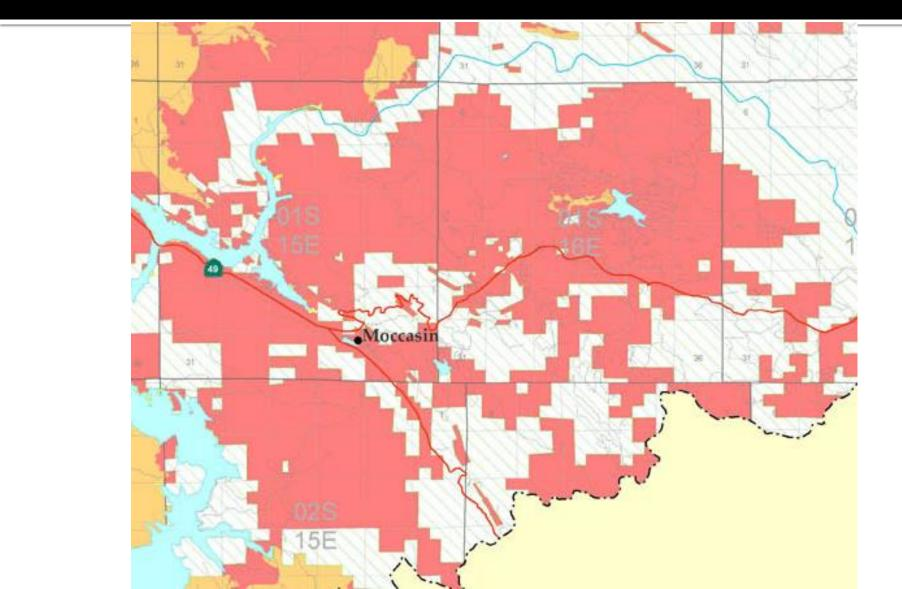




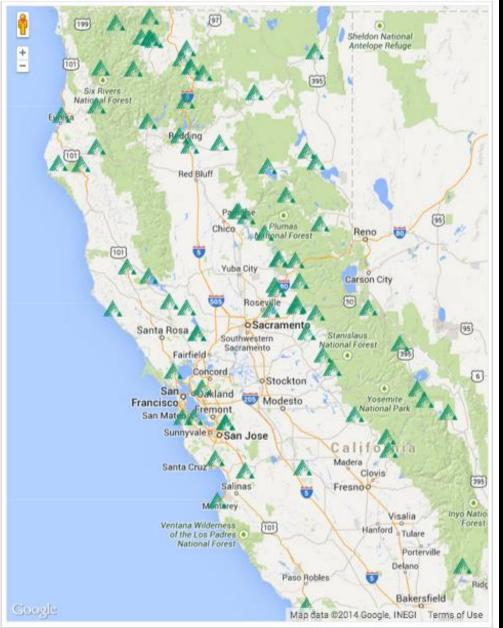




Is my camp in a very high fire hazard severity zone?








2

Assess Your Wildfire Risks





Fire Safe Councils Planning for Fire Safety




























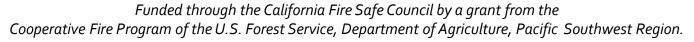












Fire Safe Councils **Outreach and Awareness**





Equipment Use Safety

Are You doing the right thing, the wrong way?

Are you doing the right thing the wrong way -for example, trying to eliminate the fire bazards around your home and in the process starting a wildland fire? Each year CAL FIRE responds to more than 1,600 fires started by Californians using equip-

Whether working to create a defensible space around your hom lawn, or pulling your dirt bike over to the side of the road, if yo area you need to use all equipment responsibly. Lawn mowers, saws, grinders, welders, tractors, and trimmers can all spark a w part, the right way, to keep your community fire safe.

Here's how to do it the Right Way:

- . Do all yard maintenance that requires a gas or electrical r Not in the heat of the day, or when the wind is blowing
- · Lawn mowers are designed to mow lawns. Never use law Use a weed trimmer to cut down dry weeds and grass.
- . Remove rocks in the area before you begin operating any hidden in grass or weeds is enough to start a fire when str . In wildland areas, spark arresters are required on all porta equipment including tractors, harvesters, chain saws, wee motorcycles, and All Terrain Vehicles (ATVs).
- · Keep the exhaust system, spark arresters and mower in pro and free of carbon buildup. Use the recommended grade of
- . Keep the engine free of oil and dust, and keep the mower free of flammable materials.
- · In wildland areas, a permit may be required for grinding and welding operations, and spark shields may be required on equipment. Be sure to have 10 feet of clearance, a 46"round point shovel, and a backpump water-type fire extinguisher
- · Hot exhaust pipes and mufflers can start fires yo won't even see, until it's too late!
- Don't pull off into dry grass or brush. Keep a cell phone nearby and call 911 immediately in case of a fire.

www.fire.ca.gov

Equipment Use



Wildfire Evacuation Tips

When you see the red flag

Here's What To Do:

Firefighters will raise red flags at fire stations in Alameda and Contra Costa Counties to warn residents of extreme fire weather, as warnings are issued by the National Weather Service. These Red Flags, created by the Diablo FireSafe Council, are part of the effort to make homes and communities safer from wildland fire.

Lack of rain, dry vegetation, low humidity and strong winds make fire seasons especially severe. Several days a year, typically during the Fall, these factors combine, making it easier for fires to start and more difficult to put them out. When these weather conditions reach critical levels we all need to take extra care. On these Red Flag Days local Fire Chiefs urge you to follow these important guidelines:

- . DO: Be alert and report any small fires immediately by calling 9-1-1. Be prepared to provide
- . DO: Have a plan for gathering family members. pets and valuables in case an approaching wildfire requires evacuation.

- . DO: After use, place tools and vehicles with hot catalytic converters (mowers, weed eaters, chain . DO NOT: Use lawnmowers on dry weeds, saws, motorcycles) only on paved or dirt areas
- · DO: Use extra caution with charcoal and gas barbecues. Be sure to use your barbecue in a clear area, away from dry grass or brush. Make sure coals are cold before disposing of them.
- . DO: Obey park or trail closure signs and any other restrictions (such as no campfires, barbecues, or smoking)
- · DO: Contact your local fire agency for specific concerns and requirements.
- · DO NOT: Discard cigarettes or other smoking materials on roadsides or dry grass. Dispose of them properly in a non-combustible container
- . DO NOT: Shoot off fireworks. All fireworks are a potential hazard, including the "safe and sane" types, such as Sparklers. (In some communities, ALL fireworks are illegal

- DO: Always mow before 10 am when grass has DO NOT: Park cars on weeds or dry grass. Weeds and grass are highly combustible, so use caution where you park.
 - Lawnmowers are for lawns.

Here are some tips on what to do BEFORE fire season arrives: Remove tree limbs within 10 feet of any chimneys or stovepipes; Remove pine needles and leaves from roofs, eaves, and rain gutters; Clear flammable vegetation to a minimum of 100 feet or to the property line; Clear pathways to allow firefighters easy access to your house: And always he alert!




FOR MORE INFO CHECK OUT WWW.DIABLOFIRESAFE.ORG OR CALL 1-877-725-6803



Where do Embers Come From?





Best Management Practices Guidebook for Hazardous Fuel Treatments in Contra Costa County

3 Strategize Implementation

- Immediate success
- Long term progress & sustainability
- On going maintenance
- Community support
- Funding sources



How Much? For What? When?

- \$ needed
- Focus of funds
- Schedule of spending
- Duration



- \$ available for match, in-kind services
- Contracting requirements
- Effort to obtain & administer



The Homeowner's Guide to

Wildfire Prevention

Robert Sieben



provided as a service of the Wildfire Prevention District City of Oakland



Roundtable Discussion Today's Information as a Starting Point

- Wildfire risks & your camp
- Structure protection
- In the event of a wildfire
- Resource protection
- Your camp's role in a wildfire
- Recovery





www.diablofiresafe.org

Cheryl Miller, Exec Coord. Email: *DFSCMiller@comcast.net*

Your campers are My residents



California fire wise fire safe



Audience profile



- 1. What are they like? Camp operators managers, staff
- 2. Why are they here? Want to understand how to protect their camp from fire
- 3. What keeps them up at night? No funds for necessary work. Fire in camp full of campers
- 4. How can you solve their problem? Resources, partners who can lead the way
- 5. What do you want them to do? Take the steps needed to be more safe
- 6. How might they resist? Takes too much time and money. Not the way things have always been done. Too many other things to do.
- 7. What is the best way to reach them? Appeal to need to get work done. Show easy steps. Provide resources = where to get information to help get things done. What is the minimum they can do.
- 8. 5 reasons I can move these people
 - I can help connect them to resources (FSC) people, plans and money
 - Power of working together– break it into steps that are manageable. Small bites with others working on similar issues (CWPP, CERT)
 - I understand how create a critical path—identify risk and get biggest bang for buck
 - Examples projects possible to get stuff done step by step
 - Help explain to others why at risk and what can be done to reduce