

HOUSEPLANTS FOR HEALTH AND HAPPINESS

SEPTEMBER 8, 2018



HOUSEPLANTS

Today's agenda:

We will Discuss & Demonstrate:

- Selecting Plants
- Care & Maintenance
- Integrated Pest Management (IPM)

Learn about tools and techniques for success growing houseplants.

See a demonstration of repotting and pest management.



MASTER GARDENERS

- Scientific, Research Based Gardening Info
- For Home Gardeners
- We're Trained Volunteers with the UCCE
- Over 80 Hours of Initial Training
- Annual Continuing Education



MASTER GARDENERS' Provide

- Workshops & Library Talks
- Help Desks (3 locations) UCCE Office, Nurseries & Farmers Markets
- Website Information & Diagnostic Tools online
- Weekly Newspaper Column
- Connolly Ranch Walk-In Wednesdays
- Monthly-by-Month Guide to Gardening in Napa Valley Book
- Trees in Napa Valley Book Updated 2017 guide to trees in Napa
- Guided Tree walks in Napa, Fuller Park & Veteran's Home, Yountville
- Tomato Sale & Education Day 1st or 2nd Sat in April
- New in 2018- Fall Faire on October 20, 2018 Demonstrations, Activities & Games, and a plant sale.
- Train New Master Gardeners



INFORMATION MEETINGS for becoming a Master Gardener in Napa County:

1-2:30 pm, Sun., Sept. 16, 2018 – AMER CANYON 12-1:30 pm, Tue., Sept. 25, 2018 – NAPA





TODAY'S VOLUNTEERS

- Jill Pahl, Introduction & Plant Selection
- Loretta Radey, Care & Maintenance
- Yvonne Rasmussen, Integrated Pest Management & Demonstrations



GOALS AND OBJECTIVES

- How to choose the "right" Houseplant for your needs
- Watering, Fertilizing, Soil Types and Sun Needs,
 Placement of Plants in your Home
- Integrated Pest Management: Abiotic (Environmental) versus Biotic Issues
- How to Control Common Pests Demonstration
- How to Repot Plants Demonstration
- Where to Get Help



Plant Selection is Personal:

- Be Honest with what level of effort you are able to give in caring for a plant.
- What limitations you have physically with your home for plant placement?
- Do you want flowers, with their droppings?
 All plants will have leaf drop over time.





Light/Water/Temperature Requirements

- UC Master Gardener Handbook has a Table with Cultural Requirements Listed
- Sunset Western Garden Book is also a good source
- Resource Handout has other sources



Inspect at the Nursery / Safeguard at Home

- Check the Plant for Mechanical Injuries
- Check the Root Ball
- Looks for signs of diseases and pests
- Safely Transport Home and Isolate



Clear the Air with Houseplants

- 1989 NASA Study
- Current Research on Toxins in Dust

Wayna Marka Marka



1989 NASA Study:

Some of the best Air Cleaning Plants

- Boston Fern, Nephrolepis exaltata
- Peace Lily, Spathiphyllum
- Snake Plant, Senseviria laurentill
- Gerbera Daisy, Gerbera Jamesonii
- Chinese Evergreen, Aglaonema



Boston Fern, Nephrolepis exaltata





Peace Lily, Spathiphyllum





Snake Plant, Sensevieria laurentill





Gerbera Daisy, Gerbera Jamesonii





Chinese Evergreen, Aglaonema





But Size Does Matter if you want to Clean the Air in Large Areas: Tree Plants

- Areca Palm (Living Room)
- Snake Plant (Bedroom)
- Money Plant (Specialist Plant)





Snake Plant (Bedroom)





Money Plant (Specialist Plant)





House Plants

Loretta Radey





What is the biggest killer of houseplants?





Watering

Inconstancy in watering plays a HUGE part in the health of houseplants.

Know what they need!

Don't let them dry out (unless they need that - e.g. cactus)

Don't drown them (unless they need standing water – e.g. bog plants)

Keep them consistently moist





How to check if plants need more water

- Use moisture meter
- Pickup potted plant, get to know the weight, is container still heavy from previous watering, or is it featherlight?





- Probe with finger to 1st or 2nd knuckle, is plant moist?
- Wilting is an indicator plant needs water



Things to consider when trying to figure out how much to water

- Plants require different amounts of water at different times
- Amount of light plant is receiving
- Temperature of home
- Humidity of home
- Air and furnace (lower humidity in home)
- Have a set "check the plants" schedule





How much to water?

TOP watering

Water until water runs out bottom of pot This draws air into pot to roots Make sure all soil is wet, test pot center Leave water in saucer for only 30

minutes

Never leave plant standing in water

Never leave plant standing in water Can use turkey baster to remove excess water





How much to water

Bottom Watering

- Place plant in saucer of water, when the top of the soil is moist, the plant has had enough
- Violets prefer this method of watering



Markey Wall Markey Wall and Markey Wall



Feeding

NPK?

N = Nitrogen

Keeps plant green, promotes growth

P = Phosphorous

Promotes healthy root growth

K = Potassium

Boosts immune system,

helps temp fluctuations, aids

in flowering





When to feed

During plants normal growth cycle February/March thru September/October

During short days of winter plants experience rest period so do not feed





What to feed

You can use a plant specific fertilizer

Or use a balanced fertilizer, general purpose



FERTILE GROWER

20-20-20 General Purpose

WATER SOLUBLE FERTILIZER



You could fertilize every time you water

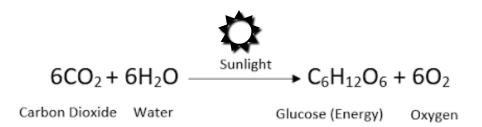
Using a dilute fertilizer solution about ¼ of full strength.

Use a clean milk or other 1 gallon bottle and add ¼ strength of fertilizer, fill jug with water and water with solution each time you water.

Give plants a rest period by not fertilizing in mid-winter when plants are not actively growing.

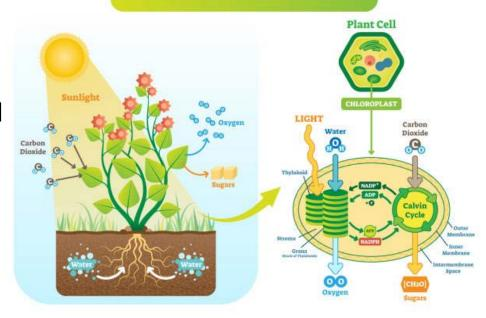






- Plants need good quality light in order to manufacture their food through photosynthesis
- Plants "eat" light
- They harvest solar energy and convert it to chemical energy
- They turn sun into sugar, then burn the sugar in order to grow, flower, and thrive.

PHOTOSYNTHESIS







Where do house plants come from?

- All houseplants originally came from very specific habitats. Where they have evolved to thrive under very precise conditions.
- Most are native to warm, frost-free parts of the world, for example, the tropics or near the tropics.
- Many from low light location under other plants- understory



Snake plant in it's native habitat



An African Violets growing in the wild.







A vining pathos plant climbing up a tree.

Ferns growing around it indicate it comes from a moist area in tropics.











Light

Houses are designed for humans, not houseplants
Houses are dark
Houses blow drying air
(heating/cooling)
House are dark





More light? Less light?

Where do I put my houseplant?

High light

Full sun all day, south facing window will burn most house plants. Cover with a sheer curtain to provide bright, filtered light.

Medium light

East or West facing window

Low light

North facing window

- The further you put your plant away from a window the lower the light quality
- Determine proper light requirements for each specific plant



Plants for low light

Snake Plant

Staghorn Fern

Pothos

Ferns

lvy

Lucky bamboo

Peace lily

Chinese evergreen

Dieffenbachia

Philodendron

Anthurium

Rex begonia

ZZ Plant (Zamioculcas zamiifolia)





Not enough light

- New leaves are less vibrant/colorful, & smaller
- Plant stretches toward light and gets stringy/leggy
- Older leaves turn pale
- Leaf edges and tips turn brown
- Variegated leaves may revert to solid green again
- Little new growth
- Won't produce flowers
- Leaves don't split






Too much light

- Plants don't thrive
- Scorched patches (sunburn) on leaves
- Plants wilt during middle of the day
- Photosynthesis and other plant growth processes will shut down
- Leaves will curl away from light






Place plants near windows and light sources









Integrated Pest Management (IPM)

Common issues Abiotic and Biotic



- Abiotic non living causes
 - Sun/light, heat, water, chemicals

- Biotic living causes
 - fungi, bacteria, virus, insects



Abiotic


- Light too much, too little, directional, seasonal changes
- Water too much, too little, salt buildup
- Heat / Air movement warm & dry
- Chemicals in water, fertilizers, sprays







Light - Too much





Too Little

 Growing towards light.

Loss of leaves.

 New growth may be smaller, pale and look leggy or stretched out.





Water

Too much / Too little looks the same

Plants wilt when they don't get enough water.

- 2 Possible Causes:
- 1. no water in soil
- 2. roots are rotted from too much water, so no roots to absorb water

Feel the potting soil - Is soil soggy?
Or is it dry?





Chemicals

- Salt tip burn, white crust on pots or top of soil
- From water or fertilizers
- Solution –
 flush w clean water
 rainwater or dionized
- Too little fertilizer-
 - Pale growth
 - Lack of vigor or flowering





Biotic

- Fungi root rots, leaf spots
- Bacteria leaf spots
- Virus unusual colors, small twisted growth
- Insects on plants or in soil



Most Common Insects/mites

- Fungus gnats moist, wet, cool soil
- Mealy bugs cottony fluffy masses
- Scale flat don't look like an insect
- Aphids moist cool conditions
- Mites- (not an insect) dusty conditions




- Fungus gnats trap them
 - Sticky cards
 - Pinguicula agnata







Mealy bugs, Aphids, Whitefly & Scale





Spider Mites

- Very small hard to see
- can build to high numbers of not controlled

May see webbing and stippling damage







- But good news is all these pest can be treated in similar ways.
 - Hand removal
 - Spray w alcohol, insecticidal soap, or neem oil
 - Be sure to test for plant sensitivity first!



Hand removal









Sprays





- Make your own
 - Use commercial spray ➤ READ the Label!
- Test plant, treat one leaf first for phytotoxicity (plant toxicity)





Aeschynanthus speciosus



Even some unusual plants, like this one, can be easy if you find the ones that fit your conditions.



THANK YOU

Any questions?



Contact us at http://Napamg.ucanr.edu (707)253-4221