# Welcome to **Record Book** Workshop Chualar 4-H Club

### As a true 4-H member....



I pledge:



... for my Club, my Community, my Country and my World.

## **Record Books**

### **\* Contest Book**

- For Club or County judging
- \* Awarded Star Rank
- If you qualify for gold you win a gold pin for hat
- Sollow state Record Book Manual (see slide)

### **\*** Verification Book

- **\*** Used to keep track of work completed
- Awarded Star Rank
- My Story, Personal Development Report (PDR), Annual Project Reports/Expression Page, Market Reports, LDR

### What's in a 'Contest' Record Book?

Your record book to be complete should include the following parts in this order:

- **1. Title Page** (your name, 4-H Club, table of contents)
- 2. Personal Development Report or PDR
- 3. My 4-H Story
- 4. Annual Project Reports (one section for each project you are in) Don't forget to add an Expression Page to show us what you learned! Market Reports if applicable
- 5. Collection of 4-H work
- **6. Leadership Development** (<u>only</u> if you are an officer, Junior/Teen Leader, or hold another 4-H Leadership role)
- 7. 4-H Resume (For Senior members only ages 14+)
- **8. Summary of Years** (need to do if you are applying for a Star *Rank*)

### What's in a 'Verification' Record Book?

- 1. Personal Development Report or PDR
- 2. My 4-H Story
- **3. Annual Project Reports** (one section for each project you are in)
- 4. Market Reports (only if applicable)
- **5. Leadership Development** (<u>only</u> if you are an officer, Junior/Teen Leader, or hold another 4-H Leader role)
- 6.4-H Resume (For Senior members only ages 14+)
  7.Summary of Years (need to do if you are applying for a Star Rank)

### **Club Evaluation Form**

### California 4-H Record Book Evaluation - Club Level

Instructions for how to administer the Club Record Book evaluation are available from the county UCCE 4-H office.

Member Name:	E	Evaluator Initials	
Age of Member:	Circle one: Junior ogram year)	Intermediate	Senior
Total Points Earned:	Total Points Possible:	Award:	

#### Scale: 0=no evidence 1=minimal evidence 2=moderate evidence 3=strong evidence

Section 1: Preliminary Information	
	Record Book is assembled in the correct order with all parts included.
	Member followed formatting guidelines listed in the Record Book Manual.

#### \_ Total Section 1

tion 2: Personal Development Report vities and involvement should be appropriate for the age of the member.
the member:
Record participation both inside and outside of 4-H?
Record events and activities in the appropriate categories?
List the date, hours, level of participation, activity description, and location for each entry?
 Record events and activities only once?

### Total Section 2

#### Section 3: 4-H Story

The 4-H Story gives the reader an opportunity to get to know the 4-H member and to read about project activities, leadership and citizenship experiences, both in the 4-H program and in school and community. **Did the member:** 

Meet appropriate 4-H story word counts? Junior: 250 – 500 words; Intermediate: 500 – 1000 words; Senior: 1000 – 2000 words
Follow the 4-H Story formatting guidelines?
Reflect on 4-H experiences from the current 4-H year?

#### Total Section 3

Section 4: Annual Project Reports
Project skills and experiences should be appropriate for the age of the member.
Did the member:
Complete at least one APR form?
Record all required information: date, time, level, location, and learning experience?
Include project financial records of expenses and income/value?
Complete an expression page for each APR?

Total Section 4

### Section 5: Collection of Work

### Did the member:

Select examples of current year's 4-H work that enhance records in the PDR and APR?
Include flyers, brochures, pictures and letters that represented 4-H activities and experiences?

#### \_ Total Section 5

### This section is only scored for Intermediate and Senior members with Leadership Reports

Sec	tion 6: Leadership Development Report (Intermediate & Senior Members)
Did	the member:
	Complete both sections of Part 1 (Pre and Post)?
	Complete both sections of Part 2 (Pre and Post) for each "significant leadership role" listed in the PDR? (If no "significant leadership roles" are listed, the member does not complete the LDR, but may have other leadership experiences in the PDR.)
	Describe their leadership roles and personal goals for the year in "Pre" forms?
	Reflect on experiences at the end of the year in "Post" forms?

#### Total Section 6

#### This section is only scored for Senior members

Section	Section 7: Resume (Senior Members only)	
Did t	he member:	
	Create a unique personal development statement?	
	Describe the skills they have gained through their leadership experiences?	
	Describe the skills they have gained through their citizenship experiences?	

Total Section 7

Total Points:

### **County Evaluation Form**

### California 4-H Record Book Evaluation - County Level

Member Name:			Club:	
Age of Member:	Circle one:	Junior	Intermediate	Senior

Total Points Earned: \_\_\_\_\_ Total Points Possible: \_\_\_\_\_ Award: \_\_\_\_\_

#### Presentation and Layout

Select one option. No points are awarded.

□ Record Book is printed in the ORB format.

□ Record Book is printed using the CURRENT year's forms, on traditional paper forms. (Use of old forms is reason for disqualification).

#### Scale: 0=no evidence 1=minimal evidence 2=moderate evidence 3=strong evidence

Section 1:	Preliminary Information
Me	mber followed all directions and Record Book is assembled in the correct order
Titl	e Page includes required information
Tab	le of Contents lists the required sections.
Tota	l Section 1
Section 2:	Personal Development Report
Activities a	ad involvement should be appropriate for the age of the member.
Did the m	ember:

List events and activities only one time and in the appropriate categories?
Demonstrate a variety of experiences that developed skills in project(s)?
Attend various 4-H events (club, county or higher levels)?
Serve in age appropriate leadership roles in project, club, county or at a higher level?
Participate in citizenship and community service activities to benefit the community?
Develop communication skills by giving reports (verbal and nonverbal), presentations or online communication representing 4-H to varied audiences?
Participate in significant activities outside of 4-H in school and community?

### \_\_\_\_ Total Section 2

### Section 3: 4-H Story

d	the member:
	Meet appropriate 4-H story word counts?
	Junior: 250 – 500 words; Intermediate: 500 – 1000 words; Senior: 1000 – 2000 words
	Describe personal learning experiences in project(s)?
	Discuss beginning or advanced leadership experiences and activities working with other members?
	Give examples of experiences working with others on citizenship/community service projects?
_	Show overall growth and share Sparks in 4-H and outside of 4-H?

tion 4: Annual Project Reports ect skills and experiences should be appropriate for the age of the member.								
the member:								
Have a variety of project experiences OR have multiple levels of experiences in one project that may be a Spark?								
Document required information (date, time, level and location)?								
Describe activities and experiences in the project(s)?								
Tell what was learned and skills gained in the project(s)?								
Share learning experiences with other 4-H members or community audiences?								
Include project financial records of expenses and income/value?								
Demonstrate a specific concept or knowledge gained in the project(s) on the expression page(s)?								

Section 5: Collection of Work						
Did the member:						
Select examples of current year's 4-H work that enhance records?						
Include flyers, brochures, pictures and letters that represented 4-H activities and experiences?						
Illustrate Sparks in the Collection of Work?						
Total Section 5						

#### This section is only scored for Intermediate and Senior members with Leadership Reports Section 6: Leadership Development Report *(Intermediate & Senior Members)*

Did	the member:						
	Describe their leadership roles for the year?						
	Make a plan at the beginning of the year to develop one or more of the 6 Cs and at the end of the year, reflect on their accomplishment of that C (or not)?						
	Set goals for each leadership role and reflect on the achievement of those goals?						
	Determine specific strategies to reach their goals and reflect on the effectiveness of those strategies?						
	Identify things that might get in the way of reaching their goals and give examples of when they had to shift gears?						

#### This section is only scored for Senior members

Die	1 the member:
	Demonstrate a professional and creative style and design on the resume?
	Create a personal development statement that describes what they stand for and who they aspire to become as a human being?
	Describe the skills they have gained through their leadership experiences?
_	Describe the skills they have gained through their citizenship experiences?

Total Points: \_\_\_\_

## **4-H Record Keeping**

Why is record keeping important?

Teaches the following skills:

Planning, Organization, Responsibility & Accountability

- Learn to keep track of:
- \* What you did (Calendar) Time management
- What you learned (Project Reports) *Learn by Doing*
- Your accomplishments (PDR) Success
- What money you spent and made (Expenses/Profit) Business & Life skills

\*\*Earn pins, stars & stripes for you hat\*\*

\*\*\*Can be used for job applications and scholarships \$\$\$

### Make a 4-H Calendar

### keep track of meetings, events and purchases

4	-H CALENDAR	FOR MONT	Н	YEAR		£
SUNDAY	MONDAY	TUESDAY	WEDNESDAY	THURSDAY	FRIDAY	SATURDAY
		500 5 <sub>1</sub>				
			2 2			
				Sana Roda		
NOTE: Here are so as made ected	me items you may want Born Harvested Hours labor Purchased	Expen Sold Incom	ses	4–H Events 4–H Activities Awards	Other:	

### List your activities and awards

### on your calendar, tables , cell phone

entered county record book 117 comm mtg 7/6 Officer mtg 8/8 Veg gudging Mtg 8/21 KRKC-MCF auction voice memo 8/11 8/22 BHHMIG 8/23 Officer mlg 8/29 Comm mag 8/27 prop off cooking 8/31-Sept 6 MCF 8/2 Beef show manship 813 audion Hag aremonys auction Runner 815 award ceremony suting clinic reggie gudging 8/4 814 Iwestock gidging 814 9/10 headership workshop 9:00-1:30 (4.5) guly 23 ca Rodio special podeo (Beef) Jept 17 achievement hight Dance

MO CO Fair Results Ist arts /C Kign ~ Bey Poster ~ sugar Cookie - flower ~ sugar Cookie - flower and sugar Cookie - flower and sugar Cookie - flower and cake - Dr. Reppler ? 3rd Judging Hivesteck Cooking 100000 Sweepte des Winner Jold County he cord book 9-17 Dronge Star

SBCF

Beef Entrics Exhibit Entrics

### Expenses

Poster Mo. Co Entries \$70 Cookies Cake pedding

SBUF ENTINES

## **Organization Overview**

### A California 4-H Record Book contains the following items:

Section 1: Preliminary Information (Use Page Dividers for each section & project)

- Title Page
- Table of Contents (Upload last after Assembly & Numbering Pages)

Section 2: Personal Development Record

• Complete one Personal Development Report (PDR) form each year.

### Section 3: My 4-H Story

Section 4: Projects\*

- One Annual Project Report (APR) form for every project you have completed.
- One expression page for every project.
- Market Report

### Section 5: Collection of 4-H Work

Section 6: Leadership Development Report (Intermediate and Senior Members Only)

- Complete one Leadership Development Report (LDR) Part 1(Pre) and Part 1(Post) per year.
- Complete one Leadership Development Report (LDR) Part 2(Pre) and 2(Post) per leadership role, per year.

### Section 7: 4-H Resume (Senior Members Only)

• Senior members create a 4-H Resume that highlights their skills, leadership and citizenship development throughout their 4-H career.

### Section 8: Summary of Years (Verification for Star Ranking ONLY)

**Table of Contents** 

### Remember to number each page of your record book

-

**Table of Contents** 

Club Officer 58	Title Personal Development Report 4-H Story Poultry Swine Food Preservation Welding Outdoor Cooking Arts & Crafts Expression Pages Poultry – Junior Leader Arts & Crafts – Junior Leader	Page Number 1 11 13 19 27 31 35 39 44 52 55
Summary of Years 61	Arts & Crafts – Junior Leader Club Officer	55 58

### Table of contents

?

### 2016-2017 Chualar 4-H PDR Cheat Sheet (Updated 5/1/2017)

Cheat Sheet For PDR	Date		1. Projects	2. Skills	3. Events	4. Leadership	5. Citizen	6. Communication	7. Honors	8. Life
End Of Year Club BBQ	7/7/2016	С			Х					
Club Year Planning Committee	8/23/2016	L				х				
Attended Monterey County Fair	8/31-9/5	С			Х					
Exhibits at MCF (Only 1 entry per project)	8/31-9/5	С		Х						
Veg Judging at MCF	9/4/2016	С		Х					x (If won an award)	
Livestock Judging at MCF	9/4/2016	С		Х					x (If won an award)	
Beef Fitting Presentation at MCF	9/4/2016	С			Х					
Club Poster for Food Booth	9/4/2016	С		Х					x (If won an award)	
Worked MCF Food Booth	9/4/2016	С				x (Choose one)		x (not a presentation)		
MCF Auction Runner	9/3/2016	С					Х			
MCF Showmanship	9/1/2016	С		Х					х	
MCF Awards Breakfast	9/5/2016	С			Х					
MCF Carcass Contest Awards	9/22/2016	С			Х					
Achievement Night	9/17/2016	С			Х				x (If won an award)	
Earned Star Rank	9/17/2016	С							X (Major Milestone)	)
County Dance	9/17/2016	С			Х					
Exhibits at San Benito Fair (Only 1 entry per project)	9/28-10/2	С		Х						
Attended San Benito Fair	9/28-10/2	С			Х					
Livestock Judging at SBF	10/2/2016	С		Х					x (If won an award)	
SBF Auction Runner	10/1/2016	С					Х			
SBF Showmanship	9/28-9/30	С		Х						
SBF Awards Ceremony	10/2/2016	С			Х					
National 4H Week (poster/wore 4H Gear)	10/2-10/8	L						x (not a presentation)		
SBF Carcass Contest Awards Ceremony		С		Х						
Club Halloween Party	10/25/2016	L			Х					
Club Halloween Party Committee	10/25/2016	L				х				
Holiday Cards for Troops Overseas	10/25/2016	L					Х			
Salinas Farm Day	11/3/2016	L						x (Yes a presentation)		
Swine Project helping at BV Range for BBQ	11/5/2016	L					Х			
Presentation at Chualar Board Meeting	11/17/2016	L						x (Not a presentation)		
Thanksgiving Basket Committee	11/17/2016	L				x (if Chaired)	Х			
Poinsettia Committee (sold poinsettias)	12/1/2016	L				х				
Pine Bough Committee (Made pine boughs)	12/11/2016	L				Х				
Attended December Club BBQ	12/11/2016	L			Х					
Bowl-a-Rama	1/7/2017	С			Х					

### **Personal Development Report (PDR)**

### 4-H Star Ranking

5.1.2017

Record what you accomplish during the year. To qualify for any of the achievement rank awards, you must attend 80 percent of both the local club and project meetings held during the year. To obtain any of the ranks, you must complete the asterisked (\*) categories as part of your total effort. Bronze Star: Complete at least 5 of the 8 categories listed.

Silver Star: Gold Star: Platinum Star:

DSVF

Complete at least 6 of the 8 categories listed. Complete at least 7 of the 8 categories listed. Complete at least 7 of the 8 categories listed.

Star Ranks are designed to encourage members to participate in a wide variety of activities over a number of years. The bronze, silver, gold, and platinum stars build on past achievements.

1 み ろ	0	85 3 tl	\$5	2*	4*	0*	
	0	3 +1				8*	12*
3			34	4	8	15	20
	0	11 71	11 12	12	25	40	60
	0	6	6	10	20	30*	40*
	(0)	(0)	(0)	(0)	(0)	(2*)	(4*)
4	0	8+2	8 10	10	20*	30*	40*
Ŝr	0	12	12	12*	24*	36*	48*
5	(0)	(8)	(8)	(4*)	(7*)	(10*)	(15*)
2	0	2	2	5	10	15	20
	0	4	4	10	20	30	40
					Gold	[] Plat	inum Date
e		6 () () ()	) svr	nship 2 Au - Hos	I com ction	Rur Rur radre	nce iner Bui
	τy-Club	4 0 3 5 0 (0) 0 0 0 0 0 0 (X) Browner (X) Brow	4       0       8+2         6       12         6       0       12         7       0       12         0       2       0         0       2       0         0       4       0         9       [] Bronze       [X] Bronze         ty-Club Leader / Unit	$\frac{4}{4} = 0 + \frac{1}{2} + $	$\begin{array}{c ccccccccccccccccccccccccccccccccccc$	$\begin{array}{c ccccccccccccccccccccccccccccccccccc$	$\begin{array}{c ccccccccccccccccccccccccccccccccccc$

California 4-H Record Book Manual 2017

## My 4-H Story

Instructions

Your 4-H story is an opportunity to reflect on your 4-H experiences that focuses on the current 4-H year. Your story can be printed on both sides and should meet these minimum word counts. Do not write more than 2000 words.

- Junior (or first year member): 250 500 words
- Intermediate: 500 1000 words
- Senior: 1000 2000 words

Follow these formatting guidelines:

- Double space.
- Print single OR double sided, you choose.
- Use an easy-to-read font such as Times New Roman or Garamond.
- Keep the text size between 12 point and 14 point.

The following may help in developing your story:

- Pick a theme and build the story around that theme so the story flows naturally.
- If you are having trouble developing a theme, you may use the following questions to help think about what to say.

## Parts of My 4-H Story

Part 1 - About You

- •What might be one of your Sparks: interests or passions?
- •What are your plans for the future?
- Part 2 4-H Projects and Activities
  - •What goals did you set in your projects and which ones did you reach?
  - •What would you do differently if you were to try it again?
  - •What skills have you learned in 4-H?
  - How have you handled financing your projects, if needed?
  - •Who was especially helpful to you? How?
- Part 3 Leadership and Citizenship
  - •How has 4-H helped you become a better leader and citizen?
  - •What types of citizenship projects or leadership roles have you been involved in?
  - •How did you work with others to contribute to your community or your school?
  - What have you learned from working with other 4-H'ers through your leadership positions?

Part 4 – 4-H's Impact on You

- •What kinds of relationships have you had with your 4-H leaders?
- •How has your 4-H participation changed how you feel about yourself?
- •How has your participation influenced your school and career goals?
- •What has being a 4-H member meant to you?
- How has 4-H helped you identify your Spark?

## Easy Beginning 4-H Story

- What is your name, how old, School?
- What club and how many years in 4-H?
- What projects did you do in 4-H?
- What activities did you do in the club or county?
- What leadership activities did you do?
- What citizenship activities did you do?
- Who were your leaders and how did they help you?
- List things that you loved about 4-H
- Tell something funny that happened

### **Annual Project Report (APR)**

Annu		Annual F	H Youth Development Progra nual Project Report Submit one form per project. Members may add additional pages if needed.					
		Progra	m Year	2015-2016				
Project	Swine	Years in		2				
12	Number of project	ct meetings held	100	% Attended				
12	Number of project	ct meetings attended	100	% Attended				

	LEARNING EXPERIENCES         Explain what you did, what you learned, and the skills you gained in the project.         Include the level of participation: I = Individual, L = Local Club/Unit/Project, C = County/Area/District, M = Multi-county/Section, S = State, N = National/Multi-State, G = Global							
Date	Level	Hours	Activity Title   Location   Learning Experience					
11/19/2015	L	1	The first meeting, we introduced the Leaders, Jr Leaders ,and Teen Leaders. We were given project expectations. We also talked about about the fair ground rules and cost and there was signups for the in town pigs.					
12/14/2015	L	1	Today we talked about purchasing Pigs for the SVF. They want parental help. People that wanted to buy their pig with the club, they had signups. The money for the SVF housing Fees were due and the project fees too.					
1/13/2016	L	1	Today the members that are purchasing with the club the money was due. We talk about the requirements for the SVF housing for the pigs. We collected all forms and talk about choosing a good pig.					
2/18/2016	L	1	Today we talked about Healthy Pigs-warmth. That we always have to have fresh water and wind protection and we wormed are pig for the first time with Safeguard. We weighed our feed to see how much we are giving our pigs. Most of are swine club was there pig that day.					

### Annual Project Report (APR)

3/17/2016	L	1	Today are Entry's forms where completed and calculated are pig weight gain. We had to wash are pig too and worm them for the 2 <sup>nd</sup> time.
4/15/2016	L	1	. Today we were talking about getting ready for the fair. We wormed are pig for the 3 <sup>rd</sup> time is the last time we worm. They help us write our buyer letters and teached us how to shave a pig. Also we had to choose pen partners.
5/9/2016	L	1	Today they thanked the parents for moving day to the red barns. We went over the supplies we need for the fair and the buyers gift. All the member in are club had to sign up for barn duty.
5/11/2015	L	1	Today we had to weigh are pigs into the fair. They had to put on the ear tags on the pigs. My pig weighed in at 257 the weight range 200-260. They told us that we had to be there at 6:00 in the morning.
5/12/2016	L	1	Today we talked about the first day at fair and we congratulated all class weight champions and reserve champions, everyone did a really good job. I got 4 in my market class.
5/13/2016	L	1	Today we talked about the showmanship show and congratulated all thoses who did well in their class. I got pined the first round and out in the second round. But I still did a good job.
5/14/2016	L	1	Today was Action day at the fair, we gave buyer gifts to our buyers and some people give gift cards. We thank the buyers for their support.
6/6/2016	L	1	Today was the final meeting, project reports were due for the record books Laura thanked all leaders and a volunteers who helped throughout the project.

#### Project Report Form (Continued)

Number	List things made, raised, grown, or improved.	List honors or awards earned.
1	Market Hog Project	Group 1
_		

List citizenship activities	List leadership development activities
Represented our club in the community	Knowledge of raising a pig and responsibilities
Club barn duty	Teamwork
Most helpful member in our club	Helping around the barns
Decorations	Helping the club

### Expenses and Income/Value Summarize, totaling all expenses such as: ingredients, feed, vet supplies/visits, materials, exhibitor's fees, and all income such as: value of finished products, animals sold, exhibit premiums, etc. Item Number Expense Income

Item	Number	Expense	or Value
Feed	16	\$480.00	\$2,580
Shaving	14	\$112.00	
Other supplies	1	\$228.00	
fees	1	\$189.61	
Swine	1	\$400.00	
	Totals	\$1,409.61	\$ 2,580
	Total Profit or Loss	\$1,170.39	

If another member was thinking about taking this project next year, what would you tell him/her about what can be learned in this project?

I would tell them you learn a lot from raising an animal it is a lot of responsibility,

and you get a connection with your animal. It is a lot of fun too.

I have personally prepared this report and believe it to be correct. 4-H Member's Signature: Date

Date: 6/7/1

### **Market Report Form**

### 4-H Market Animal Project Report (Monterey County)

- Complete one report for each animal raised 1.
- 2. If you have any questions, ask your Jr. Leader, Leader, parent or farm advisor for assistance.

Name: Mari Horwath Fair: Salinas Valley Fair		Age:	12	Yea	ar in Project	4	
		ey Fair	Type of A	nimal	🗌 Beef	X Swin	e 🗌 Lamb
Breed:	Breed: Crossbred			Gilt Date		te of Birth:	11/26/15
Purch	ased from:	MT Ranch					
City: Chualar, CA		Chualar, CA		Purchas	ed Date:	1/	14/16
Beginnii	ng weight at p	ourchase:				49	Lbs.
Final we	ight at Fair:					248	Lbs.
NEIGH	T GAINED DU	JRING PROJECT:				199	Lbs.
Date of Sale: 05/14/2016				Tota	I Days on	Feed:	199

#### EXPENSES:

1. Purchased Price:							\$0.00
2. Feed: Moormans Show	Name of						
Tec	_ Comm. Mix	9.66	# of sacks	x	\$26.64	_ Cost =	\$257.39
Moorbody		2	# of sacks	x	\$59.55	Cost =	\$119.10
Other	Moorfa	t/Oats/N	lilk Replacer				\$67.08
3. Bedding	Straw/Shaving	2.68	_ # of sacks	x	\$6.94	Cost =	\$18.61
4. Miscellaneous expenses:							

Vet Fee			\$0.00
Salt		# x _\$	= \$0.00
Grooming fe	es (shearing)		\$0.00
Medication:	B-12		\$0.00
	Antibiotic		\$0.00
	Worming		\$30.00
	Over-eating		\$0.00
	Other		\$0.00

#### 5. Current Equipment and Supply Cost:

Show Supplies		\$60.00
Supplements		\$33.33
		\$
6. Entry Fees:		\$30.00
7. Picture and Auction Fees:		\$370.74
8. Transportation: # of miles x §	Cost =	\$0.00
9. Other:		\$
т	OTAL EXPENSES:	\$986.25
INCOME:		
1. Sale weight: 248 lbs x \$10.00 Per	lb. at Auction = TOTAL INCOME:	\$2,480.00
PROJECT SUMMARY:		
Total Income		\$2,480.00
Less: Total Expenses		\$986.25
NET PR	OFIT OR LOSS	\$1,493.75
	(sale weight) = <u>\$ 1</u> al Market Value on C	
Final Live Grade: Group 1 Group: 1		
Dressing %: Carcass Grade:	(i	f available)
FEED ANALYSIS:		
Total Lbs. Gained <u>199</u> Lbs. + <u>122</u> Feed Da		Daily Gain
623 Lbs. of Feed Used + Total Gain 15	99 Lbs. = 3 Feed needed	.13 I per Ib gain
	Membe	er Signature
	Parer	nt Signature
	Project Leade	er Signature

## **Expression Page**


Expression Page (Not to be confused with the Collection of Work)

- Include one Expression page for each Annual Project Report.
- The Expression page must:
  - Teach the reader something that you learned which was interesting to you
  - > How you build your Spark(s) through this project
- The use of photos, drawings, graphics and/or written story should demonstrate something that you learned, which was interesting to you, that you are now teaching the reader.
- The design should be age appropriate and creative.
- Page must be one side of an 8 ½" x 11" piece of paper.
- You may draw, write, use graphic design elements, or other creative elements, etc.

### **Expression Page examples**

POULTRY
 P

 To have chicken syou need a chicken coop. chicken coop needs to protect your chickens from predators, keep them warm and dry, give them a place to nest, and give them a place to rosst. In my poultry project liearned how to make a chicken coop. Here are several important steps.





-

•First you have to purchase materials.



•You nail the walls to the floor and it is now starting to look like a chicken coop!

•N sc m

•Next you do some measuring.



•Finally, you paint the chicken coop.

### **Making Buttercream Frosting**



Gather Ingredients



Cream Butter & Shortening



Add Powdered Sugar



Flavoring





Scrape Sides

Decorate and Enjoy




Add Color



21

### **Expression Page examples**





To make a nesting box is easy. You need a box first though. The first thing you put in is shredded paper. The second thing you put in is hay to eat. The last thing you put in is wool to keep them warm.

> A rabbit nesting box is where rabbits have babies. Every rabbit likes their nesting box different so they move it a lot. You put the nesting box in the rabbits cage. Some are wood and some are metal.

Rooted Bearded Mille Fleur Feather Legged - Bantam FEDG NINCO CARE Poultry Projects

### **Collection of Work**

Your Collection of 4-H Work supports the other sections of your Record Book. It is an opportunity for you to display what you have done and learned throughout the year through photos, samples and examples. If you listed something in your PDR or APR, this is a good place to show an example of that.

The following items may be included. Items may be compiled in any order and must represent the current 4-H year.

### **Newspaper or Newsletter Articles**

Limited to two pages, each side counts as a page. Newspaper or newsletter articles must be written by you or can be about you. If an article is about you, you can't get Communication credits for it, but it's nice to put them in this section. Articles may not be shingled—that means not stacked on top of each other. It's best to make a photocopy of a newspaper article and put the whole sheet of paper in the Record Book. Digital copies or printouts from on-line sources are acceptable. List source and date.

### **Flyers or Brochures**

Limited to two brochures or flyers, single or double sided. Flyers or brochures must feature you or must have been created by you. Brochures may be attached to a standard sheet of paper or hole-punched and inserted. Do not use plastic sheet covers.

### **Letters or Certificates**

Limited to two letters and/or certificates. Letters may either be written by you or about you. Certificates must have been presented to you in the current year.

### Photographs

## Limited to five pages, each side counts as a page Photographs should show project work, leadership and citizenship activities. They should demonstrate your Spark(s). Captions for each photo should explain what is taking place in the photograph and indicating when and where the photograph was taken. Space used for captions counts as part of the five pages. Pictures may not be shingled—not stacked on top of each other. They must be firmly attached to the page (no "flip-ups"). Digital or computerized photos are acceptable. You may use photo quality paper.

### Total: 11+ pages maximum

### 2 maximum

2 pages maximum

### 2 maximum

### 5 pages maximum

### Leadership Development Report (LDR)

### California 4-H Record Book 2015-2016 Section 6: Leadership Development Report

Part 1 (Pre)

Completed by intermediate and senior members only

Name					
Club	San Benancio 4-H			Program Year	2015-2016
П	Leadership Development Project	0	Juni	or Leader	[] Teen Leader
0	All Star/County Ambassador	X	Club	Officer	[] Exchange
0	State Ambassador	D	Can	p Counselor	[] Other

Complete this page at the beginning of the program year:

Briefly describe your leadership roles marked above. Why are they important to you?

I am a club officer and it is important because I am helping my club by relaying the information of our meetings to the members of our club each month.

I. Record the goals you have for your leadership development. II. At the end of the program year, which of the 6 Cs (confidence, competence, character, caring, connection, contribution) do you plan to have developed?

The goals I have are to be a better public speaker. I always get very nervous right before I have to do a presentation or any public speaking.

I plan to have confidence, connection, and contribution developed by being able to talk to people and help the club by telling the members information about our upcoming meetings.



University of California Agriculture and Natural Resources II 4-H Youth Development Program Revised 9.14.15

### California 4-H Record Book 2015-2016 Section 6: Leadership Development Report Part 1 (Post)

Complete this page at the end of the program year.

Through your leadership activities, what spark(s) did you identify? What did you do and learn about leadership?

I like to help people and I like to talk. By talking to many people monthly I got to do two things that I love.

Discuss the 6 Cs (confidence, competence, character, caring, connection, contribution) that you developed this year. Which C(s) did you develop? How do you know that you grew in that C? If you developed a C that you did not plan to, (Part 1) discuss that C as well.

The C's I developed were confidence because I worked on my presentation skills, connection because I was responsible for a portion of the membership each month, and caring because I helped others.

Final Signature

Member's Signature:

I have personally prepared this report and believe it to be correct.

(19)

University of California Agriculture and Natural Resources II 4-H Youth Development Program

Date: 6 11 11

Revised 9.14.15

## **4-H Resume**

### 14 Years or older

#### Personal Development Statement

With a family full of past Ranchers, Farmers, and Firefighters, I aspire to become somethir bigger and better. I was brought up to follow my dreams and be a leader.

#### Education and Professional Development

8th Grade DiplomaJune 2016San Antonio ElementaryGPA: 2.8

#### Leadership Skills

Chairman, Little Caesar's Pizza Fundraiser, November 2014- January 2016 With an adult partner, Planned and organized our club fundraiser. Developed managemer organizational skills.

Chairman, Valley View Equine Rescue Clean Up, February 2015- March 2016 Contacted Facility, Organized and worked with a team of youth to spend the day cleaning ranch. Developed group management, organizational and communication skills. Vice-President, Lockwood 4-H Club, July 2015- Present

Developed problem-solving, group management, organizational and communication skills Junior Leader (3 projects), Lockwood 4-H Club, July 2015- Present

Worked with adult partners to create lesson plans and activities for meetings, made educa handouts, ran meetings and gave presentations. Developed teaching skills and patience.

#### Citizenship Skills

#### Port Pillows, County Fashion Revue, April 2016

of our country during the holiday season.

### Other Skills

School Strings Program, September 2012-Present Four years playing Violin Babysitting, August 2013- Present All ages 0-10 King City Riding Club, February 2004- Present Participant for 12 years Volleyball Team, September 2013-October 2015 San Antonio School

### Certificates & Honors

\*2016-17 Monterey County 4-H All-Star, June 2016
\*State Presentation Day, Platinum Winner, May 2016
\*State Fashion Revue, Western Wear Challenge, Gold Medalist, May 2016
\*Salinas Valley Fair, Clothing and Textiles, Best of Show, May 2016
\*Salinas Valley Fair, 1st place Senior Horse Showmanship, May 2016
\*Salinas Valley Fair, Reserve Champion Senior Swine Showman, May 2016
\*San Benito Fair, 1st place Intermediate & Senior Goat Showmanship, October 2015
\*San Benito Fair, 2nd place Round Robin, October 2015
\*San Benito Fair, All Around Horse Show Champion (Buckle), October 2015

## Summary of Years

### PDR Summary

PDK Summary	Paticiapation Level 2014-2015	Paticiapation Level 2015-201
4-H Projects Completed		
Swine	L	
Beginning 4H	L	
Leadership	L	
4-H Project Skill Activities		
Plant Science Judging Contest- State Field Day	S	
Beginning 4H Judging Contest	L	
Educational Poster - SBCF about Rabbits	Μ	
Swine Showmanship	G	
Beginning 4H - Chalkboard Art	L	
Swine Show Camp	I	
3 4-H Events Attended		
Officer Installation	L	
Achievement Night	C	
County Wide Dance	C	
Awards Banquet	L	
CCL Meeting	C	
Christmas Potluck & Gift Exchange	L	
County Presentation Day	C	
Sectional Presentation Day	Μ	
Poultry Clinic - Feed Through	C	
Show Pig Clinic - LA Hearne Co	C	
Salinas Valley Fair	C	
State Presentation Day - Field Day	S	
End of Year Party	L	
4H Camp McCadless	C	
San Benito County Fair	M	
4 4-H Leadership Development		
MCF - Food Booth Baking Committee	C	
Chairperson - Teddies for Sheriffs	L	
Leadership Development	L	
Club Officer - Correspondence Secretary	L	
Club BBQ Ticket Committee	L	
Club BBQ Bake Sale Committee	L	
Club BBQ Serving Committee	L	
5 4-H Citizenship & Community Service		
Cookies for Cowboys	C	
Ag Against Hunger Gleaning	Μ	



### Summary of Previous Years form For Monterey County Star Rank verfication

 $\begin{array}{l} \mbox{Include your specific involvement (attended, competed, presented) and the level of participation: $$ I = Individual, $L = Local Club/Unit/Project, $C = County/Area/District, $$ M = Multi-county/Section, $S = State, $N = National/Multi-State, $G = Global $$ G = Global $$ The section $$ I = State, $N = National/Multi-State, $S = State, $N = National/Multi$ 

Circle the Star Rank applying for: Bronze Silver Gold Platinum

Summary of 4-H Projects #1.							
Program Year(s)	hours	Project Title and Brief Description					
2013-2014		Beef					
		Foods and Nutrition - Cooking					
		Bowling					
2014-2015		Beef					
		Foods and Nutition- Cooking					
		Bowling					
		Swine					

Program Year(s)	Involvement & Level	Project Title and Brief Description
2013-2014	C	Salinas Valley Fair-Cake pops
	C	Salinas Valley Fair- Steer
	C	Salinas Valley Fair- Beef Showmanship
2014-2015	C	Monterey County Fair- Entered pig
	C	Monterey County Fair- Swine Showmanship- Novice
	C	Monterey County Fair- Swine market class
	C	Monterey County Fair- Entered dessert
	C	Field Day- dessert judging
	C	Field Day- vegetable judging
	C	Field Day- livestock judging
	C	Field Day-entered a cake
	C	Field Day- id contest
	C	Salinas Valley Fair- entered bred heifer
	C	Salinas Valley Fair- Beef showmanship
	C	Salinas Valley Fair -Beef market class
	C	Salinas Valley Fair- entered cooking project
	L	Vegetable Judging-club level

## Summary of Years

Summary of 4-H Events Attended #3						
Program Year(s)	Involvement & Level	Brief Description				
2013-2014	L	Halloweeen Party				
	L	Club BBQ				
	C	Monterey County Fair- attended				
	C	Salinas Valley Fair-attended				
	C	Salinas Valley Fair-buyers lunch				
	C	Salinas Valley Fair- Beef Carcass Contest				
2014-2015	C	Halloween Party				
	L	Club BBQ				
	C	Monterey County Fair- attended				
	C	Salinas Valley Fair-attended				
	C	Salinas Valley Fair-buyers lunch				
	C	Salinas Valley Fair- attended				
	С	Salinas Valley Fair-buyer lunch				
	C	Salinas Valley Fair- Award ceremony				
	L	Club Sweatshirt design				

	Summary of 4-H Leadership #4 *Required: Leadership Development Reports completed by intermediate and senior members Reminder – each LDR must have no less than 20 hours to qualify for the star rank. Total This Year: Total All Years:								
P	rogram Year(s)	hours	Involvement & Level	Brief Description					
	2013-2014		L	Pine Bough Committee					
	2014-2015		L	Club Officer- Historian					
			L	Halloween Party Committee					
			L	Pine Bough Committee					
			L	Poinsettia Committee					
			L	Field Day- Vegetable Judging Committee					

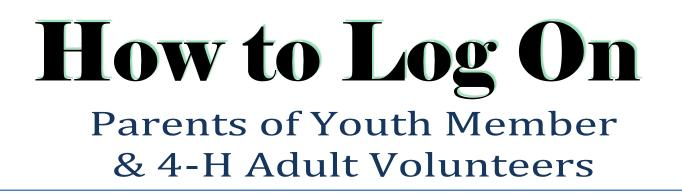
Summary of 4-H Citzenship & Community Service #5				
Program Year(s)	Involvement & Level	Brief Description		
2013-2014	L	4 <sup>th</sup> of July Pararde made Jello cups to hand out		
	C	Salinas Valley Fair- Auction Runner		
	L	Decorated Valentines Cards for Elderly		
2014-2015	L	Toys for Tots		
	L	Decorated Valentines Cards for Elderly		
	C	Salinas Valley Fair- hosted Orradre Building		
	C	Salinas Valley Fair- auction runner		
	C	Monterey County Fair- auction runner		

Summary of 4-3 Required: 4-H Pres Place a * next to the	sentations Tot 4-H Presentation	al This Year: Total All Years: on
Program Year(s)	Involvement & Level	Brief Description & location
2013-2014	L	Brought Steer to school
	L	*Bowling Presentation*
	C	Monterey County Fair- worked Food Booth
	C	Salinas Valley Fair -Hosted Orradre Building
	C	Salinas Valley Fair-wrote buyers letter
	L	Election Speech- Historian
2014-2015	C	Montery County Fair- wrote buyer letter
	С	Monterey County Fair- worked Food Booth
	L	National 4-H week
	L	National 4-H week – wore uniform to school
	L	*Beef Presentation at club*
	L	Election Speech- Historian
	C	Farm Day- Monterey- Talked to over 900-third graders

Program Year(s)	Involvement & Level	Brief Description and location
2013-2014	C	Salinas Valley Fair- 8th place novice beef
	C	Salinas Valley Fair- Group 1 Markety Beef
	C	Salinas Valley Fair - 1 <sup>st</sup> place Cake Pops
2014-2015	C	*Monterey County Fair-1st Novice Showmanship Swine*
	C	Monterey County Fair- Group 1 hog
	C	Salinas Valley Fair- Group 1 Bred Heifer
	C	Salinas Valley Fair- 1 <sup>st</sup> place cake
	C	Salinas Valley Fair- 2 <sup>nd</sup> place poster

Program Year(s)	Involvement & Level	Brief Description
2013-2014	L	Talent Show at School
	C	Friends of Fred Wakeboarding School
	C	Junior Saver Club- Cal Coast Communiy Bank
2014-2015	C	Friends of Fred Wakeboarding School
	C	Junior Saver Club- Cal Coast Communiy Bank
	L	Jensen Ranch- Horse Camp
	S	California Junior Water Fowl Association

Summary of Healthy Lifestyle activities #8



- 1. Obtain your 4hOnline email and password.
  - Go to <u>https://california.4honline.com/</u> and log into your 4hOnline account.
  - If the family does not have a password, click on the radio button, "I forgot my password," and 4hOnline will email the password to the family email address on record in 4hOnline.

\*\*\*\*\*Note: enrollment records must be entered into 4hOnline before access to ORB is possible.\*\*\*\*\*

- 2. Youth Login
  - Now the 4-H member can navigate to <u>https://4horb.ucanr.edu/login.cfm</u> and click "Youth Login."
  - Username: Family Account email address from 4hOnline.
  - Password: Record Book password set by your parent in 4hOnline. All youth members within the same family account share the same Online Record Book password (e.g., siblings).
- 3. Adult Login
  - Once you have the email address and password for 4hOnline, adults may log into the Online Record Book.
  - Navigate to <u>https://4horb.ucanr.edu/login.cfm</u> and click "Adult Login".
  - Username: Family Account email address from 4hOnline.
  - Password: Family Account password from 4hOnline. All adults within the same family account share the same Online Record Book password.

### **Online Record Book -ORB**

<u>https://4horb.ucanr.edu/login.cfm</u>



HOnline - Microsoft Edge — 🗆 🗙						
	4honline.com/Api/Login.aspx?403d40706f7075703d747	7275652	6617069	96b65		
	University of California Agriculture and Natural Resources 4-H Youth Development Program					
<ul> <li>I have a profile</li> <li>I forgot my password</li> </ul>						
	Email:					
	Password:					
	Login					



### Record Books 10 Tips I have learned

- Read the current manual before starting.
- Keep a detailed list of all events that you attend during the year.
- Keep an accurate account of each of your project meetings
- Be sure to keep a record of all expenses for each project.
- Keep a list of all awards you have received during the year.
- Start on your 4-H Story early and alter it as you go.
- Write articles for your Club & County newsletter for record book credit.
- Be sure to give presentations during the year and prepared talks.
- Take photos at all events, project meetings, community service activities etc.
- Check the State website for changes during the year.