## Medusahead *Elymus caput-medusa* Identification and Response



Bonnie Eyestone, Partner Biologist May 2, 2017



Conservation science for a healthy planet.



"It's like a piece of land that's stolen from you or your ranch that no longer produces feed." – California Rancher

## **Noxious Weed Management**

Early Detection, Rapid Response! (EDRR)

- 1. Determine species of concern
- 2. Survey property
- 3. Properly identify noxious weeds
- 4. Implement control efforts
- 5. Repeat 1-4 as necessary



## Early Detection Rapid Response Key Principles

- Locate isolated weed infestations
- Document location
- Share infestation and control information with noxious weed networks
- Determine appropriate control methods
- Target small, isolated patches before working on large infestations
- Work from the outside in

Success = Reduced range expansion

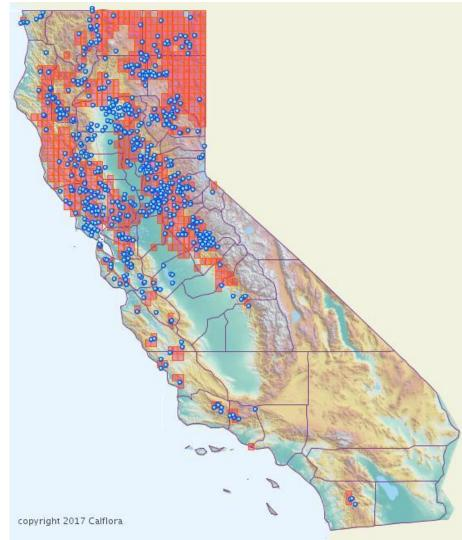


# Current Medusahead Distribution

Spreading southward

Small, local infestations

ID & treat now!





#### Medusahead Biology

- Cal-IPC rating is "High"
- Non-native annual grass, originated in Mediterranean introduced to US in late 1800s
- Invades disturbed sites, grasslands, woodlands, below 6500'
- Winter annual, Blooms April June
- Forms dense monocultures 1,000-2,000 plants / square meter
- Seeds do not need soil contact to germinate
- Focuses energy into root system during winter months
- Stays greener longer than other annuals
- Out competes slower-growing native species for nutrients and soil moisture



Photo Credit: Carol W Witham



#### Medusahead Seeding

- Reproduces by seed, moved by wind, water, animals, and people
- 8-15 seeds per spike
- Seeds dispursed mid-summer
- Remain viable up to 6 months
- Germinates with first winter rains, high germ rate
- Seeds do not need soil contact to germinate



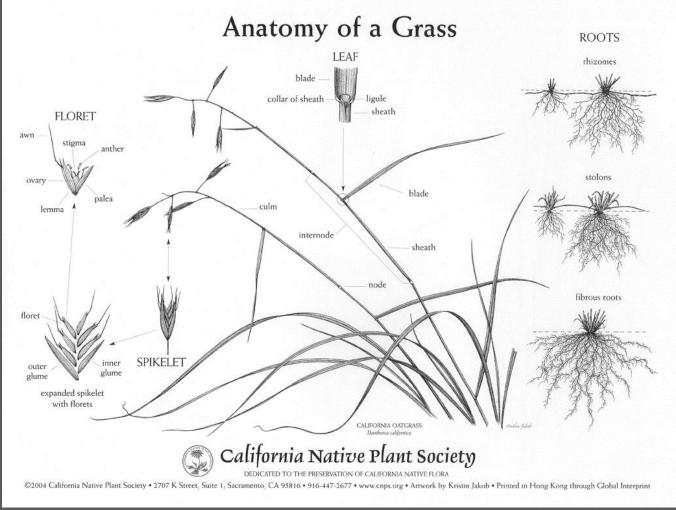


Photo Credit: CDFA

#### Why worry about Medusahead?

- Forms thick thatch layer after seeding
- Prevents native or desirable species from germinating
- Excessive thatch increases wildfire risk
- High silica content makes grass inpalatable, but can be grazed in vegetative stage
- Awns can cause health problems in livestock
- Economic Loss: livestock weight gain, palatable forage
- Habitat Loss: diminished plant diversity for wildlife habitat
- Ecosystem Services loss: reduced nutrient cycling and ecosystem function

## **Grass Identifying Characteristics**






Conservation science for a healthy planet.

#### Medusahead Identifying Characteristics:

- Color: yellowish-green>light gray-tan
- Size: wiry, slender, 8-24 inches tall
- Leafblade: Glabrous, 1-3mm wide
- Seedheads: infloresence 1.5-5 cm, excluding awns. Awns 2.5-7.5 cm
- Glumes: awn-like 1.5-4 cm
- Awns: straight when green, twisting when dry





#### Dry, twisty awns

Photo Credit: Joanna Clines





#### Other weeds to watch out for





Spotted Knapweed Photo Credit: Neal Kramer

Yellow Starthistle Photo Credit: Carol W. Witham

Cheatgrass E Photo Credit: James M. Andre

Barbed goatgrass e Photo Credit: Carol W. Witham



#### Thank you!

Bonnie Eyestone, Partner Biologist

NRCS Visalia Field Office

beyestone@pointblue.org or Bonnie.Eyestone@ca.usda.gov

## **Point Blue**

Conservation science for a healthy planet.

- Founded in 1965 as Point Reyes Bird Observatory
- 140 seasonal and full time staff
- 2013 budget: \$10.3 million
- Working to reduce the impacts of environmental change and promote nature-based solutions for wildlife and people





## **Point Blue**

Reducing the impacts of habitat loss, climate change, and other environmental threats while promoting nature-based solutions for wildlife and people.

- Founded in 1965 as Point Reyes Bird Observatory
- 140 seasonal and full time staff
- 2013 budget: \$9.7 million
- Advancing conservation through science, partnerships, outreach

