
Biochar!

Dr. Fungai Mukome Soil and Environmental Chemistry Laboratory University of California, Davis



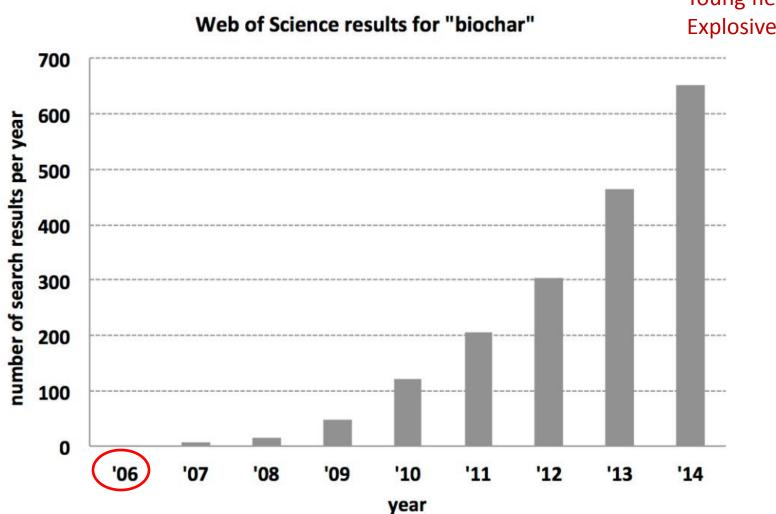
Origin:*Terra Preta*

- Dark earth, anthropogenic
 Brazilian Amazon soils
- Will Sombroek 1966
- Darker, enhanced levels of soil fertility
- High levels of soil organic matter, N, P, K and Ca
- Crops grow three times faster compared to adjacent infertile land
- Soils in Ecuador and Peru, Africa (Benin, Liberia and savanna of South Africa



http://www.biochar-international.org/biochar/soils

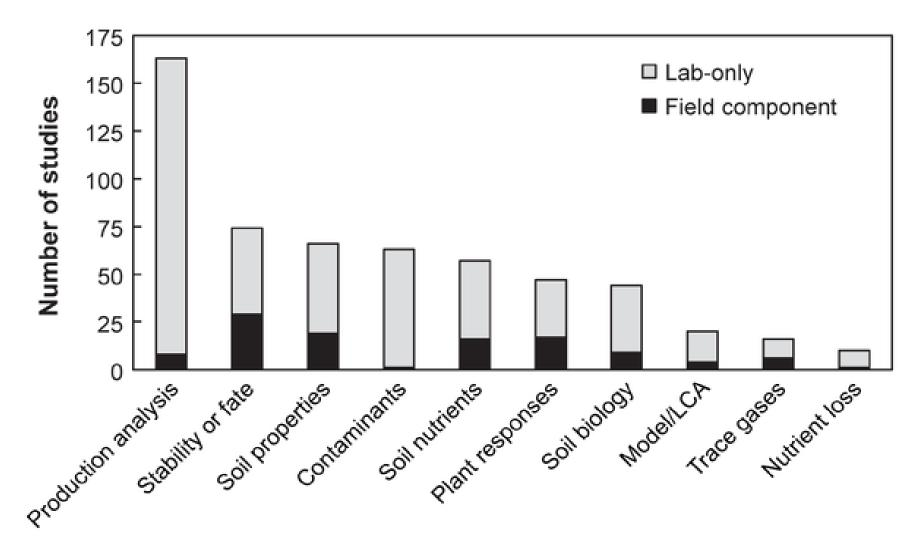
Research



Young field Explosive research

http://www.aqsolutions.org/?page_id=1430

Figure 1. Number of primary research articles addressing each topic area.

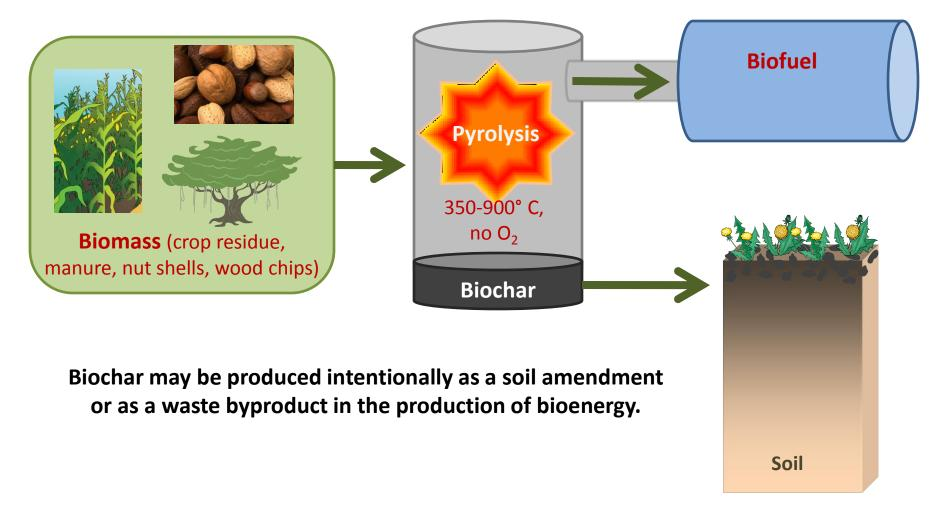


Gurwick NP, Moore LA, Kelly C, Elias P (2013) A Systematic Review of Biochar Research, with a Focus on Its Stability in situ and Its Promise as a Climate Mitigation Strategy. PLoS ONE 8(9): e75932. doi:10.1371/journal.pone.0075932 http://127.0.0.1:8081/plosone/article?id=info:doi/10.1371/journal.pone.0075932



What is Biochar?

Charcoal created from biomass, and differs from charcoal only in the sense that its primary use is not for fuel.



Confusion of terms

Char:

• Solid product from thermal decomposition of any natural or synthetic organic material. e.g. char and soot from forest fire

Charcoal:

- Made from the thermal decomposition of wood and related organic materials
- All heat, gaseous and liquid co-products are lost during the combustion process
- Used as an urban fuel for heating and cooking, but also traditional uses as soil amendment

Activated carbon:

- Made by heating carbonaceous material at a high temperature (above 500°C) and over long (>10 hours) periods of time.
- High adsorptive capacity due to activation
- Used for cleansing processes, such as water filtration and adsorption of gas, liquid or solid contaminants

Black carbon:


• General term that encompasses diverse forms of refractory organic matter

Production

Process	Liquid (bio-oil)	Solid(biochar)(%)	Gas (syngas) (%)
Fast pyrolysis: Moderate temperature (\approx 500°C), short hot vapour residence time (<2 s)	75% (25% water	12	13
Intermediate pyrolysis: Low to moderate temperature, moderate hot vapour residence time	50% (50% water)	25	25
Slow pyrolysis: Low to moderate temperature, long residence time	30% (70% water)	35	35
Gasification: High temperature (>800°C), long vapour residence time	5% tar (5% water)	10	85

Sohi, S.P., Krull, E., Lopez-Capel, E. & Bol, R. 2010. A review of biochar and its use and function in soil. In: *Advances in Agronomy*, Volume 105 (ed. D.L. Sparks), pp. 47–82. Elsevier Academic Press Inc, San Diego, CA.

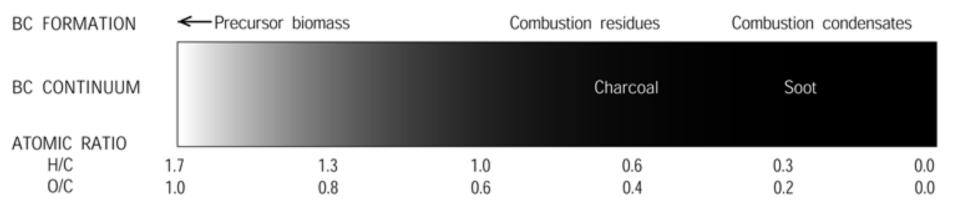
Biochars are Diverse!





PHILE BOARD BOARD

The black continuum



- International Biochar Initiative (2012)
 - Standardized protocols
 - Standardized definitions
 - Biochar certification



How do we sort between them?

Characteristics

- pH
 Cation exchange capacity (CEC)
- Surface area
- Ash content
- H/C ratio
- C/N ratio
- Water holding capacity

 All a function of pyrolysis temperature (highest treatment temperature-HTT), pyrolysis method, residence time and feedstock



UC DAVIS BIOCHAR DATABASE

Home | Login | Register

ABOUT US DATA ENTRY VIEW DATABASE Download Help Donate Links Contact



Launched 2013 Over 1000 biochars

Trends?

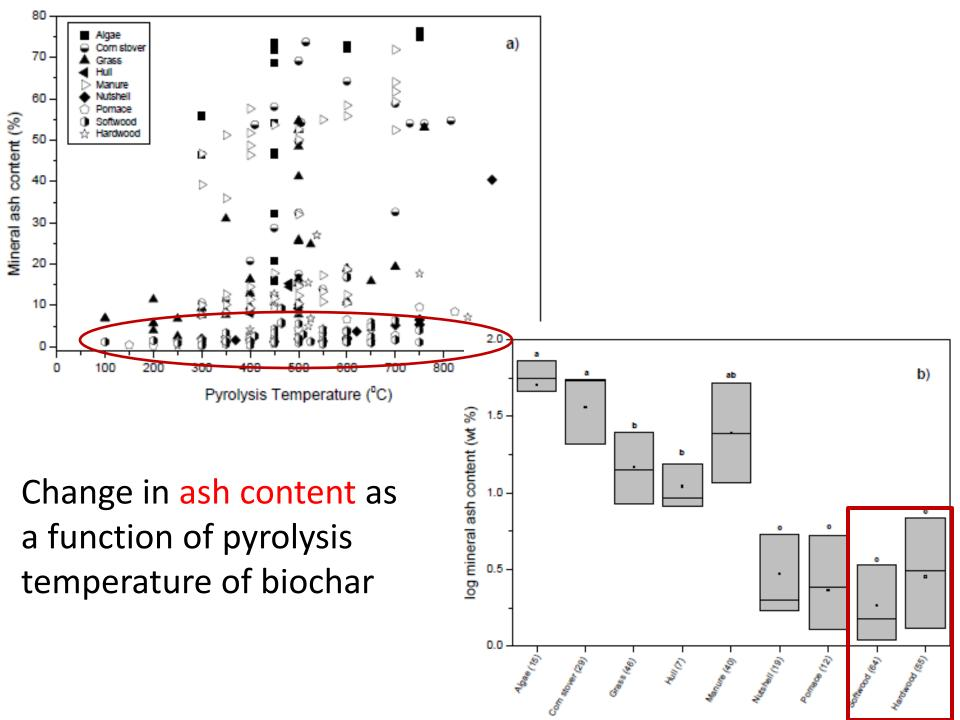
Biochar is charcoal created from pyrolyzed biomass, and differs from charcoal only in the sense that its primary use is not for fuel but as an agricultural amendment.

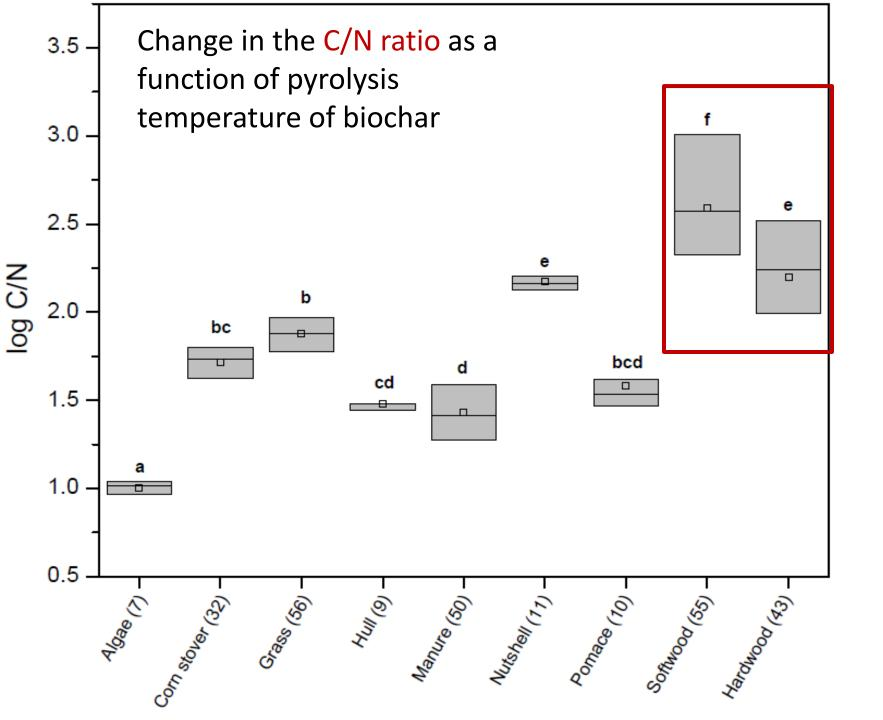
REASON FOR DATABASE

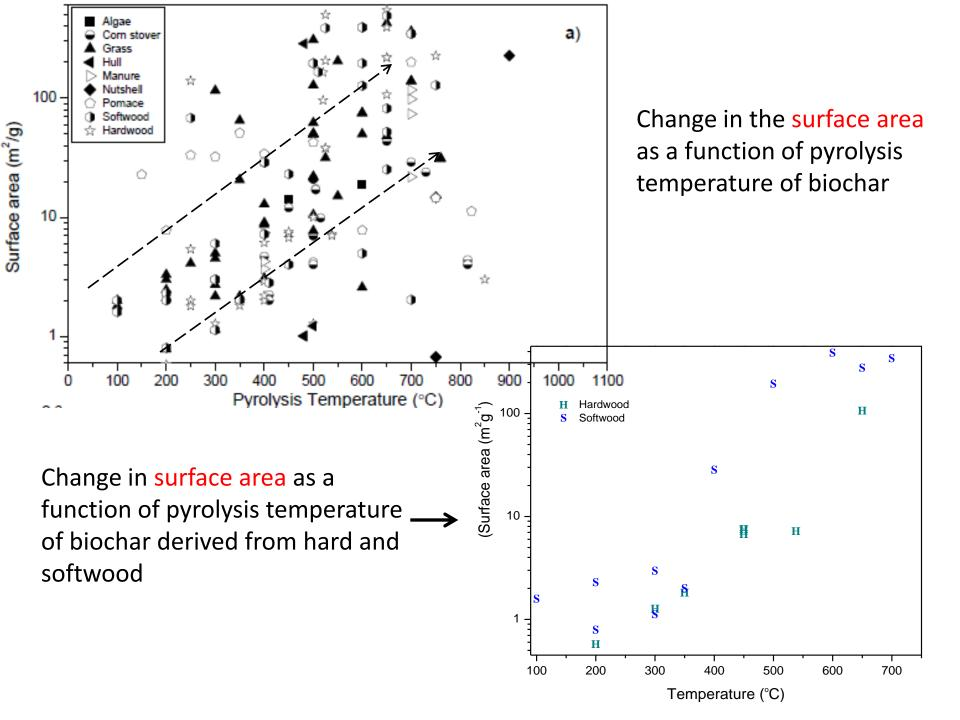


Biochar research, although still in its infancy, has generated much interest as a soil amendment due to its potential for increased soil fertility, water holding capacity, greenhouse gas reduction and carbon sequestration. The relatively low entry barrier to biochar manufacturing has resulted in many suppliers producing boutique biochars which make use of a variety of feedstock materials. Even with the current public interest in this material, our understanding of how biochar properties impacts the potential benefits is largely inadequate. This deficit in basic biochar science makesit difficult for biochar end users to make informed decisions regarding the specific biochar properties to consider when selecting a particular biochar for their use. The idea for this database arose from this research conducted in the Parikh Lab at University of California, Davis which aimed to determine trends in biochar physical and chemical properties based on feedstock source. The UC Davis Biochar Database was launched as an open-access resource to facilitate bridging this gap.

This database is open to all manufacturers (commercial and non commercial) to input data specific to their biochar







Suggested guidelines

Property	Agroecosystem consideration	
Ash content	Hydrophobicity and retention of agrochemicals	
C/N ratio	Initial Immobilization of soil N	
	Sorption of pesticides, herbicides and heavy metals, sites	
Surface area	for fungal and microbial colonization	

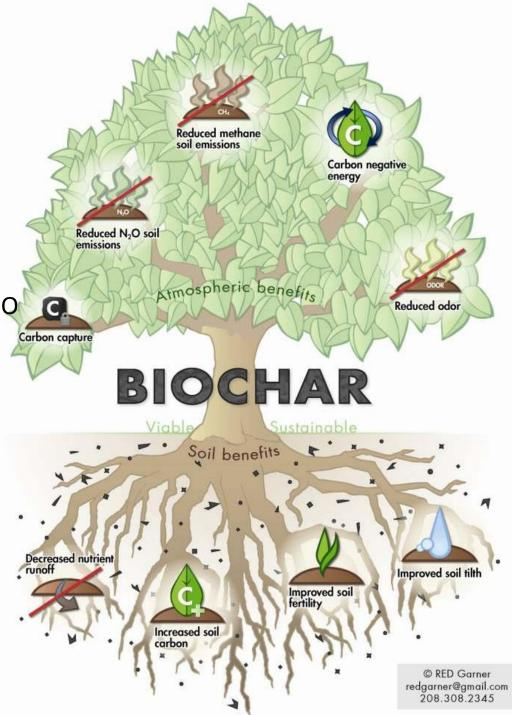
Characteristic	Suggested guideline		
Ash content	grass ≈ manure >> nut shells, pomace and wood (hard wood > soft wood)		
C/N ratio	wood >> grass> pomace> manure (soft wood > hard wood)		
Surface area	soft wood> pomace > grass> hard wood		

Mukome, F.N.D., X. Zhang, L.C.R. Silva, J. Six, and S.J. Parikh. 2013. Use of chemical and physical characteristics to investigate trends in biochar feedstocks. J. Agric. Food. Chem. 61:2196-2204.

Potential benefits to biochar soil amendments....

- sequester native/amended C and N reduce leaching
- reduce greenhouse gas emissions (N₂O & CO₂)
- improve water holding capacity
- increase soil fertility and biomass production
- stimulation of favorable microbial activity

Is Biochar a <u>Real Solution</u> of just <u>Biochar Hype</u>?



The jury is out, but opinions are everywhere!

"The New Black Gold"





Sequestration

Agronomy 2013, 3, 462-473; doi:10.3390/agronomy3020462

OPEN ACCESS



Review

The Application of Biochar in the EU: Challenges and Opportunities

Luca Montanarella * and Emanuele Lugato

"would require the conversion of 2.2 Gt of C feedstock into biochar every year."

GHG Emissions



Dominic Woolf¹, James E. Amonette², F. Alayne Street-Perrott¹, Johannes Lehmann³ & Stephen Joseph⁴

"biochar can potentially offset a maximum of 12% of current anthropogenic CO₂-C equivalent (CO₂-C_e) emissions (that is, 1.8 Pectagrams (Pg) CO₂-C_e per year of the 15.4 Pg CO₂-C_e emitted annually), and that over the course of a century, the total net offset from biochar would be 130 Pg CO₂-C_e."

Conflicting data on GHG emission

- Reduced GHG emissions
 - Case et al., 2012; Singh et al., 2010; Yanai et al., 2007
- Increased GHG emissions
 - Novak et al., 2010; Novak and Reicosky, 2009.

No consensus

Stability

- Long term stability evidenced in *terra preta* soils and natural fire events
- Charcoal used for C dating and paleo-environmental reconstruction
- Its extraordinary stability means that charcoal particles in soil have been used as a tool for dating and as well as evaluation of cropping practices
- Freshly made char is different and weathers
- Labile and recalcitrant components
- Impacted by climate and soils

Table 1. Field experiments estimating biochar stability.

Study	Location (ecosystem)	Biochar source and application method	Study design	Biochar loss rate (years)
Major et al. [48]	Colombia (savanna)	Charred mango wood disked into soil	Measured soil respiration and leaching for 2 years after biochar addition	MRT 3,624
Haefele et al. [58]	Thailand and the Philippines (rice paddies)	Charred rice husks tilled into soil	Measured biochar C for 3 years after biochar addition	MRT >1,000
Knoblauch et al. [51]	Los Baños, Philippines (rice paddies)	Charred rice husks tilled into soil	Measured soil CO_2 and CH_4 emissions for 3 months immediately and 2 years after biochar addition	MRT "several hundred if not thousands"
Cheng et al. [68]	Eastern North America (various	s)Collected from soils at historic charcoal furnaces	Compared C content of old charcoal to that of charcoal produced in reconstructed furnaces	22% of biochar C lost in 130
Hammes et al. [47]	Russia (steppe)	Naturally-occurring fire	Measured black carbon stocks at a 100-year fire suppression site	Turnover time 293
Bird et al. [50]	Zimbabwe (savanna)	Naturally-occurring fire	Measured charcoal and oxidation- resistant elemental carbon (OREC) abundance at a 50-year fire suppression site	Half-life "considerably $<$ 50 years" (charcoal) and $<$ 100 years (OREC)
Nguyen et al. [49]	Kenya (cropland)	Slash-and-burn conversion from forest to cropland	Measured black carbon stocks along a 100-year chronosequence	MRT 8.3

The locations, methods, and results of the seven experiments that measured or estimated biochar stability in a field setting. MRT is mean residence time. Assuming a steady decomposition rate, the results of Cheng et al. [68] imply a turnover time of 565 years. However, decomposition tends to slow over time, so turnover time is likely longer.

doi:10.1371/journal.pone.0075932.t001

"Variable stability from 8 to 3600 years "

Gurwick NP, Moore LA, Kelly C, Elias P (2013) A Systematic Review of Biochar Research, with a Focus on Its Stability in situ and Its Promise as a Climate Mitigation Strategy. PLoS ONE 8(9): e75932. doi:10.1371/journal.pone.0075932 http://127.0.0.1:8081/plosone/article?id=info:doi/10.1371/journal.pone.0075932



Impacts on soil

• Range of studies showing benefits:

- Increased cation exchange capacity
- Liming effects
- Microbial activity and habitats
- Reduced greenhouse gas emissions
- Increased soil fertility and water holding capacity

• Studies showing opposite effects:

- Native organic matter priming
- Microbial quorum quenching (signaling)
- Increased greenhouse gas emissions
- None to limited increase in crop yields
- Elevation of soil pH

Contrasting results linked to the **properties of the biochar** used, application rate, soil type and climate.

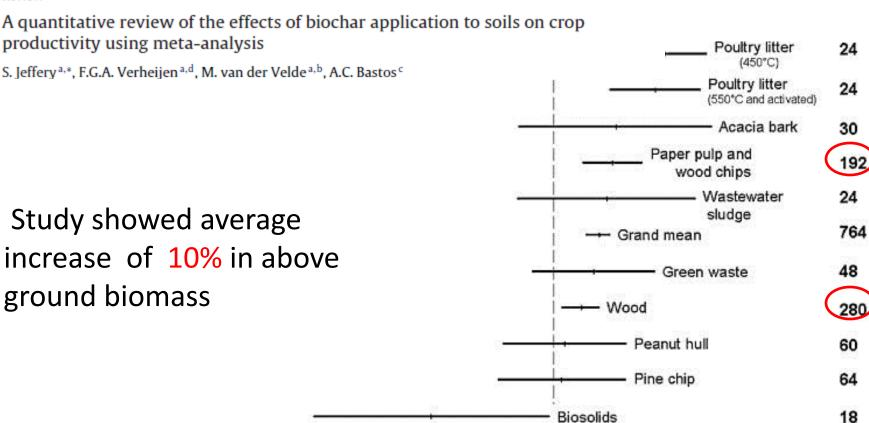
-60

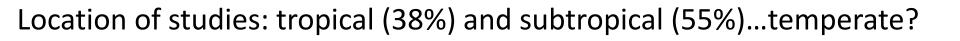
-40



Contents lists available at SciVerse ScienceDirect
Agriculture, Ecosystems and Environment
journal homepage: www.elsevier.com/locate/agee

Review





.20

Change in crop productivity (%)



GCB Bioenergy (2014), doi: 10.1111/gcbb.12182

More plant growth but less plant defence? First global gene expression data for plants grown in soil amended with biochar

MAUD VIGER¹, ROBERT D. HANCOCK², FRANCO MIGLIETTA^{3,4} and GAIL TAYLOR¹ ¹Centre for Biological Sciences, University of Southampton, Southampton SO17 1BJ, UK, ²Cell & Molecular Sciences, The James Hutton Institute, Invergowrie, Dundee DD2 5DA, UK, ³Institute of Biometeorology (IBIMET), National Research Council (CNR), Via Caproni 8, Firenze 50145, Italy, ⁴FoxLab, Forest & Wood Science, San Michele All'Adige 38010, Italy




Fig. 3 Lettuce growth over time (13 to 25 days after planting) at 0, 50 and 100 t ha⁻¹ equivalent biochar application with fertilizer.

Poplar wood chips gasification 1200C pH 10.6 Ash 15%

Is it safe

What has been found:

- Heavy metals
- Polyaromatic hydrocarbons (PAH's)
- Dioxins

-function of production method- high temp and condensation

Gaps:

- Studies on down stream effects eg erosion
- Airborne/ dust products
- Degradation products
- Fate and transport in the environment



Agriculture, Ecosystems and Environment 144 (2011) 175-187



Review

A quantitative review of the effects of biochar application to soils on crop productivity using meta-analysis

S. Jeffery^{a,*}, F.G.A. Verheijen^{a,d}, M. van der Velde^{a,b}, A.C. Bastos^c



GCB Bioenergy (2013) 5, 202–214, doi: 10.1111/gcbb.12037

Biochar and its effects on plant productivity and nutrient cycling: a meta-analysis

LORI A. BIEDERMAN and W. STANLEY HARPOLE Department of Ecology, Evolution, and Organismal Biology, Iowa State University, 251 Bessey Hall, Ames, IA, 50011, USA



CSIRO PUBLISHING

Soil Research, 2014, **52**, 217–230 http://dx.doi.org/10.1071/SR13359

The biochar dilemma

A. Mukherjee^{A,B} and R. Lal^A

^ACarbon Management and Sequestration Center, The Ohio State University, 2021 Coffey Road, Columbus, Ohio 43210, USA.

European Journal of Soil Science

European Journal of Soil Science, January 2014, 65, 22-27

doi: 10.1111/ejss.12127

Guest Editors' Introduction

Biochars in soils: new insights and emerging research needs

Review

Take Home

- Biochar is diverse, function of feedstock and pyrolysis temperature
- Short term observations but projected long term benefits
- Agronomic benefits but not consistent
- No clear "predictive" performance

Take Home

- Still a lot to learn:
 - –More research (field) required to confirm current observations (lab)
 - More studies in differing climatic regions e.g. temperate
 - -Application rates
 - -Mechanisms of action

Questions?

Dr. Fungai Mukome Soil and Environmental Chemistry Laboratory University of California, Davis <u>fmukome@ucdavis.edu</u> and <u>sjparikh@ucdavis.edu</u>

← → C ♠ Diochar.ucdavis.edu HOME **UC DAVIS** Biochar is charcoal created from pyrolyzed biomass, and differs from charcoal only in the sense that its primary use is not for fuel but as an agricultural amendment. DATABASE **REASON FOR DATABASE** Home | Login | Register ABOUT US DATA ENTRY **VIEW DATABASE** DOWNLOAD HELP DONATE LINKS CONTACT

