Anaerobic Soil Disinfestation (ASD)

- With ASD we consistently get an 80-100% reduction of Verticillium dahliae microsclerotia in soil using 9 ton/ac of rice bran as a carbon source.
- Yields under ASD generally equivalent or better than fumigant controls.
- Initial data suggest it is an economically viable option.
- Currently testing its effectiveness against other key pathogens.
- Also now testing at a larger field scale.



For more information please contact:

Dr. Carol Shennan	- cshennan@ucsc.edu
	831 345 7594
Dr. Joji Muramoto	joji@ucsc.edu 831 247 3804

History of ASD

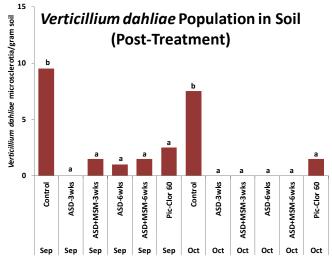
- ASD was developed as an alternative to soil fumigation in the Netherlands and Japan, and is currently used extensively in greenhouse production in Japan.
- It has been found to be effective at suppressing many soil borne diseases, as well as nematodes for a range of crops.
- When combined with solarization, where temperatures are high enough, it may also control weeds.

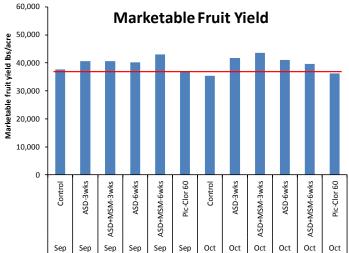
How to do ASD

- 1. Spread carbon source such as rice bran
- 2. Incorporate in soil
- 3. Form beds and lay drip tape
- 4. Cover with plastic tarp
- 5. Irrigate and keep at field capacity
- 6. Leave for 3 weeks
- 7. Punch holes in plastic
- 8. Transplant strawberries a few days later









Castroville 2010/11

60,000

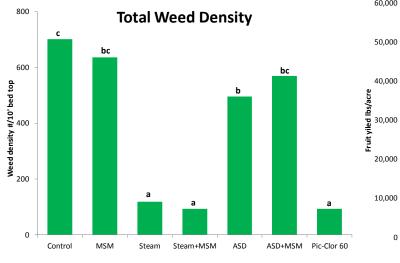
50,000

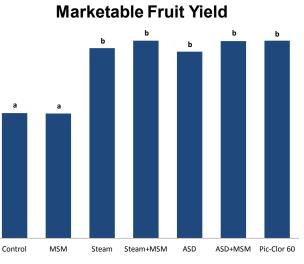
40,000

20,000

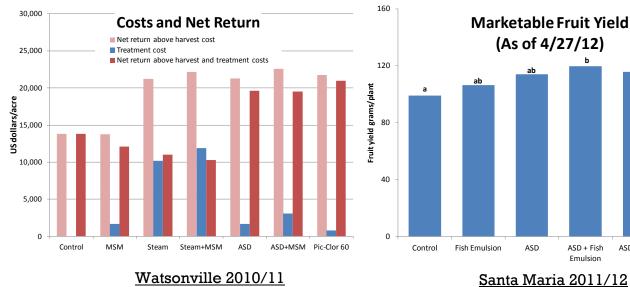
10,000

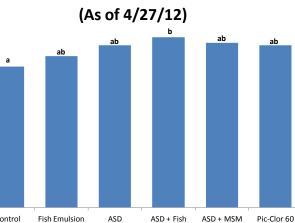
0











Emulsion

MSM: Mustard seed meal.