1	Conservation Tillage Systems for California Cotton: A Review of Recent Research
2	Findings
3	
4	
5	J.P. Mitchell, <sup>1</sup> D.S. Munk, <sup>2</sup> K. Klonsky, <sup>3</sup> R.DeMoura, <sup>3</sup> R.B. Hutmacher, <sup>4</sup> and J.F. Wroble <sup>2</sup>
6	
7	Denseture of Diant Columns II view of Colifsonia Denis One Chiefle Assessed
8	<sup>1</sup> Department of Plant Sciences, University of California, Davis, One Shields Avenue,
9 10	Davis, CA 95616 <u>mitchell@uckac.edu</u>
10	<sup>2</sup> Cooperative Extension Fresno County, 1720 S. Maple Avenue, Fresno, CA 93702
12	dsmunk@ucdavis.edu and jfwroble@ucdavis.edu
13	dsmank e dedavis.edd and jiwrobie e dedavis.edd
14	<sup>3</sup> Department of Agricultural and Natural Resource Economics, University of California,
15	Davis, One Shields Avenue, Davis, CA 95616 klonsky@primal.ucdavis.edu and
16	rdemoura@ucdavis.edu
17	
18	<sup>4</sup> Department of Plant Sciences, University of California, West Side Research and
19	Extension Center, Five Points, CA 93624 rbhutmacher@ucdavis.edu
20	
21	
22	
22	Introduction
23	
24	Cotton production systems that have evolved over the past sixty years in California's San

25 Joaquin Valley (SJV) rely heavily on tillage for seedbed preparation, weed control, and

26 postharvest pest management. Intensive tillage practices that are used throughout the

27 cotton production season contribute significantly to the crop's yield potential and help

28 producers manage risk by providing uniform plant stands, weed control, as well as water

and root penetration. These practices can also be costly (Table 1). Preplant tillage for

30 conventional cotton production systems requires not only considerable labor and time,

31 but also a number of specialized tillage implements and the corresponding tractor

32 horsepower to pull them. Tillage or soil "preparation" costs for traditional SJV cotton

1	production systems typically can easily exceed nine operations for ground preparation
2	before the crop is even seeded (Mitchell et al., 2009).

4 Despite the recent availability of incentives programs such as the Farm Bill's USDA 5 Natural Resources Conservation Services Environmental Quality Incentives Program 6 (EQIP) encouraging tillage reduction as well as the increasing cost of intensive tillage, 7 the majority of SJV cotton continues to be produced using traditional, heavy tillage 8 practices (Mitchell et al., 2009). Cotton is today one of the most tillage-intensive 9 agronomic crops produced in CA (Mitchell et al., 2007; Mitchell et al., 2009) and 10 standard tillage management systems for SJV cotton in many areas have changed 11 relatively little over the past 50 or more years. (Carter, 2007). 12 13 During the past decade, however, experience with a number of tillage system alternatives

14 for cotton has increased and a variety of what are called "conservation tillage" (CT) 15 approaches that reduce the frequency of tillage in cotton production systems have been 16 evaluated and are now beginning to be used. The term "conservation tillage" as defined 17 by the University of California Conservation Tillage and Cropping Systems Workgroup, 18 refers to tillage management systems such as no-till (Photo 1), strip-till (Photo 2), ridge-19 till (Photo 3) or mulch-till that reduce tillage intensity and soil disturbance so as to 20 maintain 30 or more percent of the soil covered by residues from previous crops after 21 seeding, or that reduce the overall number of tillage passes across a field by 40 or more 22 percent relative to what was conventionally done in 2000 (Mitchell et al., 2009) (See 23 Sidebar 1). This latter type of conservation tillage systems is termed "minimum tillage

(Photo 4)." We report here a summary of findings resulting from two long-term studies
 that have evaluated a variety of sustained CT production systems for cotton in
 California's San Joaquin Valley to provide producers who may be interested in growing
 cotton using CT with information on the performance and initial challenges of these
 systems.

6

# 7 Long-term CT cotton study

8

9 To determine impacts of CT cotton systems over a number of years on productivity, 10 profitability and soil properties, a study at the University of California West Side 11 Research and Extension Center in Five Points, CA was established in 1999. An 8-acre 12 field in a map unit of Panoche clay loam (fine-loamy, mixed, superactive, thermic Typic 13 Haplocambids) (Arroues, 2000) was used for the study and a uniform barley (Hordeum 14 *vulgare*) crop was grown over the entire field before beginning the treatments. The field 15 was divided into two halves; a tomato (Lycopersicon esculentum)-cotton (Gossypium 16 hirsutum L.) rotation was used in one half, and a cotton-tomato rotation was pursued in 17 the other half to allow tomato and cotton plantings and experiments to occur within each 18 year. Management treatments of standard tillage without cover crop, STNO, standard 19 tillage with cover crop, STCC, CTNO, and CTCC were replicated four times in a 20 randomized complete block design on each half of the field. Treatment plots consisted of 21 six beds, each measuring 30 x 270 ft. Six-bed buffer areas separated tillage treatments to 22 enable the different tractor operations that were used in each system. All tractor and 23 implement traffic was restricted to the furrows and planting beds were not moved or

1 tilled, except for shallow weed cultivations during each tomato season and except in the 2 ST treatments between crops. Cotton was seeded directly into tomato beds that were not 3 disturbed following tomato harvest in the CT plots. A cover crop mix of Juan triticale 4 (Triticosecale Wittm.), Merced ryegrain (Secale cereale L.) and common vetch (Vicia 5 *sativa*) was planted at a rate of 125 lbs ac<sup>-1</sup> (30% triticale, 30% ryegrain and 40% vetch 6 by weight) in late October in the standard and conservation tillage plus cover crop plots 7 and irrigated once in 1999 (Photo 5). In each of the subsequent years, no irrigation was 8 applied to the cover crops, which were planted in advance of winter rains (Photo 6). The 9 cover crops were chopped in mid-March of the following years using a Buffalo Rolling 10 Stalk Chopper (Fleischer, NE). In the STCC system, the chopped cover crop was disked 11 into the soil to a depth of about 8 inches and 5 ft-wide beds were reformed prior to 12 tomato transplanting. The chopped cover crop in the CTCC was sprayed with a 2% 13 solution of glyphosate after chopping and left on the surface as a mulch. 14

Conventional intercrop tillage practices that knock down and establish new beds
following harvest were used in the ST systems (Table 2). The CT systems were managed
from the general principle of trying to reduce primary, intercrop tillage to the greatest
extent possible. Zone production practices that restrict tractor traffic to furrows were
used in the CT systems and planting beds were not moved or destroyed in these systems
during the entire study period.

21

The number of tractor trips across the field was reduced by about 50% for tomato and
40% for cotton in the CT systems relative to the ST approach (Table 2). This reduction

1	occurred as a result of eliminating fall and spring tillage passes in the CT systems. CT
2	cotton yields were lower than ST yields in the first four years of the study, but similar in
3	subsequent years (Figure 1). From 2000 – 2007, a glyphosate-resistant (RR) transgenic
4	Acala cotton variety, "Riata," was used, and in 2008 and 2009, an experimental
5	RoundUp Ready-Flex Pima variety, Phy-8212 RF was grown. The Pima variety used
6	represented a significant change in growth habit from the Acala variety, with a relatively
7	aggressive growing, indeterminate growth habit. Pima with this growth habit can be
8	more difficult to manage for high yields unless the right combination of plant growth
9	regulator and deficit irrigation management are used, and this was seen to impact yield
10	potential in the Pima part of the experiment (Figure 1). This variety of cotton was used to
11	follow the Acala work to gain CT experience with Pima cotton.
12	

14 The number of passes over the field in the CT plots compared to the ST plots was 15 reduced from 23 to 15 for the CC systems and from 19 to 11 for the NO systems. The 16 result of this was a reduction in fuel use by 26 gallons per acre and labor hours by two 17 hours per acre (Table 3). The savings in fuel, labor, and repairs equaled \$94 per acre in 18 2007 (Figure 2). The cover crop added three operations for the standard tillage treatment 19 and two operations for the conservation tillage treatment for an increased cost of about 20 \$50 per acre per year. Consequently, the highest cost system was standard tillage with a 21 cover crop followed by standard tillage without a cover crop. The two conservation 22 tillage systems had the lowest costs with the cover crop system higher than without a 23 cover crop (Figure 2).

2	However, looking at net income, the differences in yields and corresponding income were
3	greater prior to 2005 than the differences in costs (Figure 3). In particular, the CTCC
4	system showed the poorest yields in most years and also had the lowest accumulated net
5	income despite the savings from reduced tillage (Figure 3). STNO had the highest yields
6	in all years and the highest accumulated net income even though it had the second highest
7	costs per acre. Adding a cover crop increased costs and decreased yields in both the ST
8	and CT systems. CTCC showed the poorest economic performance with the lowest
9	accumulated net income. CTNO showed a higher accumulated net return than STCC
10	despite slightly lower yields in some years due to lower input costs. It should be
11	mentioned that all systems were profitable in all years except the first year of the trial
12	when yields were devastated by a mite infestation from a neighboring field.

13

14 The major improvements in the management of the CT cotton systems that enabled yield 15 increases after the first four years of this work were primarily related to more successful planting operations that resulted in better early-season seedling vigor in the CT systems 16 17 than were achieved early in the study. These improvements in plant populations and 18 yields seen in later years of this long-term test stem from the recognition that because no 19 soil "cap" is pulled over the seed in the CT systems to preserve soil moisture during 20 germination and emergence, the timing of no-till seeding is critical and must correspond 21 to the availability of adequate soil moisture conditions for emergence. Seeding into moist 22 soil conditions is thus a critical requirement of successful no-till cotton production under 23 SJV spring conditions.

2	The long-term nature of this tillage system comparison is unique in CA and has afforded						
3	opportunities to also evaluate impacts of tillage and cover cropping not only related to						
4	production economics, but also on a number of additional cropping system attributes						
5	(Table 3). The Soil Conditioning Index (SCI), for example, has been proposed by the						
6	USDA Natural Resources Conservation Service (NRCS) as a predictor of the						
7	consequences of management on soil organic carbon, or more specifically, on particulate						
8	organic matter, which is considered to be a labile precursor of more stable forms of soil						
9	carbon (Zobeck et al., 2007). The NRCS currently uses the SCI as one of its criteria for						
10	determining eligibility for Farm Bill conservation programs such as the Environmental						
11	Quality Incentives Program (EQIP). The computed SCI values in Table 3 seem to be						
12	closely associated with the field operations that were used in the tillage and cover crop						
13	systems. SCI values were negative for the two ST systems, suggesting a tendency for						
14	degrading soil carbon (C) stocks, and positive for the CT systems, indicating agrading C						
15	stocks. Fuel use was estimated to be reduced by about 72% in the CT systems relative to						
16	the ST systems. Long-term impacts of these tillage and CC systems on soil properties						
17	and information on the performance of tomatoes and cover crops in these systems is						
18	reported in other publications (Mitchell et al., Submitted; Mitchell et al., Submitted).						
19							
20	6-year CT cotton planting study						
21							
22	Other CT cotton planting options including ultra-narrow no-till drill seeding, twin-row						
23	no-till seeding, as well as single-row no-till, strip-till, and a minimum tillage "control"						

1	system into 60" tomato beds have also been evaluated through three cycles of a tomato –
2	cotton rotation at the West Side Research Center near Five Points, CA. Treatment plots
3	consisting of twelve 5-ft beds 270 ft long were replicated four times in a randomized
4	complete block design in an 8-acre field with a similar deep, relatively uniform clay loam
5	soil described above. Cotton was produced in 2003, 2005, and 2007 using these planting
6	systems following uniform tomato crops in each preceding year. Two passes of a Wilcox
7	"Performer" (Wilcox Agriproducts, Walnut Grove, CA) were used to provide a "control"
8	treatment comparable to some of the minimum tillage systems that are increasingly being
9	used in the San Joaquin Valley (Mitchell et al., 2009). Winter weed control was
10	accomplished in all treatments by one spraying of a 2% solution of glyphosate applied in
11	February or early March. The RoundUp Ready <sup>TM</sup> transgenic upland cotton (Gossypium
12	hirsutum) variety, 'Riata," was used in all cotton systems in all years and was established
13	using a John Deere (Moline, IL) 1730 No-till Planter for the minimum tillage, no-till and
14	strip-till systems. A Monosem twin-row 30" seeder was used in the twin-row system and
15	a 15 ft John Deere 1560 no-till drill with 7.5" between-row spacing was used to establish
16	the ultra-narrow row system (Photo 7). An application of 125 lbs ac <sup>-1</sup> of urea fertilizer per
17	acre was made in each year in each system using a fertilizer shank fitted with an 18 inch
18	coulter to cut residues about 10 inches to the side of plants and about 6 inches deep. All
19	tractor traffic was restricted to the furrows between planting beds in the CT systems; no
20	tillage was done in the CT plots following tomatoes and preceding the next cotton crop,
21	and only two tractor passes were conducted following cotton and preceding each
22	subsequent tomato crop. These operations included shredding and uprooting the cotton
23	stalks in order to comply with "plowdown" regulations for pink bollworm (Pectinophora

1 gossypiella) control in the region and a furrow sweep operation to clean out furrow

bottoms to improve irrigation water movement down the furrows. Cotton lint yields were
determined using seed cotton weights from the inner eight rows in each plot multiplied by
gin turnout percentages determined on samples sent through the UC Shafter Research and
Education Center research gin.

6

7 Very high plant populations exceeding 80,000 plants per acre were achieved with the 8 ultra-narrow row no-till method. While this system provided a cheaper crop 9 establishment option and although raw yields for this system were comparable to the 10 highest yielding system in each year of the study, its gin turn-out percentages were 11 consistently lower than other systems and thus final yields ended up being lower (Table 12 4). The ultra-narrow row no-till planting practice also requires stripper-head harvesters 13 which are currently not widely available in the SJV (Photo 8). The minimum and twin-14 row no-till systems had highest yields in 2003 (Table 4) with the no-till and ultra-narrow 15 no-till systems having about 100 lbs of lint productivity lower. Low yields of the strip-16 till system in 2003 seemed to result from the fact that the strip-till implement that was 17 used destroyed the shoulders of the 60" planting beds and created low trough areas that 18 were difficult to plant into. This issue was remedied in 2005 and 2007 by running the 19 strip-tiller less aggressively and thereby preserving better planting bed conditions. As a 20 result, strip-till yields were not significantly lower than the top yielding systems in either 21 2005 or 2007. As in the longer-term study described above, the relative yields of the CT 22 systems improved as the study progressed. Because, however, early-year strip-till and 23 ultra-narrow no-till yields tended to be lower than the min-till control, the 3-year average

yields of these two systems were about 100 lbs of lint lower than yields of the other
 systems.

3

## 4 CT Postharvest Cotton Management

5

6 Effective control of pink bollworm (*Pectinophora gossypiella*), a pest that damages 7 cotton bolls and has cost the US cotton industry billions of dollars over the years, has 8 been a long-standing priority of SJV cotton producers. A major strategy for pink 9 bollworm (PBW) control, which has been highly successful for more than 30 years in the 10 SJV, is an IPM approach largely based on a pest-monitoring program and the controlled 11 use of a biological control method 12 (http://www.cdfa.ca.gov/phpps/ipc/pinkbollworm/pbw\_hp.htm). Components of the 13 system include a minimum "host-free" period in which no cotton plants are available as 14 hosts to the pest. This minimum period is from mid-to late December (last date for 15 cutting plant stems from the roots and incorporating plant residue) through March 10 16 (earlier allowed planting date in the SJV). Other parts of the pink bollworm control 17 program include monitoring pink bollworm adults in pheromone-baited traps placed 18 throughout California cotton fields, followed by the targeted release of sterile moths to 19 disrupt normal mating.

20

21 The host-free period for cotton currently mandated by the California PBW Eradication 22 Program does not allow all forms of CT in cotton-containing rotations. Cotton stalk 23 shredding, some form of root undercutting or dislodging, and a mixing of residues with

1 surface soil so as to guarantee that no living cotton plants remain in a field during the 2 host-free period are all required for compliance with PBW Eradication Program 3 compliance. To balance the mutually important goals that cotton producers have to both 4 eliminate risks associated with the PBW while at the same time minimize production 5 costs and dust and diesel emissions that have been mandated by the SJV Air Pollution 6 Control District, a variety of postharvest management options are now being evaluated as 7 part of sustained CT cotton production systems. In addition to the "pass combination" 8 minimum tillage implement options that have been described above and that essentially 9 result in field conditions similar to conventional tillage, other equipment such as various 10 root puller or root cutting implements may provide desired outcomes to comply with 11 management regulations while at the same time reducing overall tillage. Two such 12 implements are the root cutter that relies on rotating horizontal disk blades that are 13 shallowly pulled through the soil effectively shearing off and dislodging cotton roots and 14 stalks with relatively less overall soil disturbance than is typically done using 15 conventional stubble disking (Photo 9), and a root puller implement (Arizona Drip 16 Systems, Coolidge, AZ) (Photo10) that also relies on angled disk blades that uproot and 17 dislodge roots as the implement is drawn through a cotton field. The effectiveness of 18 these CT approaches for cotton PBW management will continue to be under investigation 19 in Five Points, CA in conjunction with the CDFA PBW Eradication Program. In two 20 recent years of CDFA monitoring of the long-term Five Points, CA study field described above, no PBW's have been found. 21

- 22
- 23

# 1 Opportunities and Barriers for Further Adoption of Conservation Tillage for SJV

2 **Cotton** 

3

4 In the aggregate, recent experiences with CT cotton in the SJV and the far wider 5 experience base from other parts of the US Cotton Belt have been encouraging enough to 6 warrant further evaluation and refinement of CT systems here in CA. A wide range of 7 innovative CT equipment has been introduced to the region and has been shown to 8 function successfully in CA cotton production fields under a variety of conditions. Two 9 critical components of possible CT cotton production systems, however, are particularly 10 important for wider success and will largely determine whether such approaches expand 11 following the early "proof of concept" evaluations that have been described in this report. 12 These are the indispensable need to achieve vigorous crop stands and the absolute need to 13 avoid unnecessary trafficking in what will eventually be crop growth zones within a CT 14 rotation field.

15

16 Because the various no-till and strip-till seeding systems that have been used in the CT 17 evaluations described above do not rely on "pulling a cap" of dry soil over the cotton 18 seed line to preserve seed zone moisture during germination and early seedling growth, 19 the risk of having uneven emergence and weakened seedlings is great using CT seeding 20 approaches unless care is taken to avoid these problems. Inadequate plant populations 21 and low seedling vigor have been the greatest problems associated with reduced yields in 22 CT cotton to date. Placing seed into adequate soil moisture is thus a key to CT cotton 23 planting. Careful and well-timed seeding techniques that account for both planting

degree day forecasts and adequate soil moisture are required for successful crop
establishment. Whether a planting field has been prepared with beds or is flat is also
another key factor because there may be less of an opportunity to move soil so as to reach
moisture in a flat field and because currently-available no-till seeders may actually work
better under flat field conditions.

6

7 The second possible constraint to sustained CT management in cotton-containing 8 rotations is compaction. To date, no rigorous determinations of subsurface compacted 9 zones arising from tractor and implement trafficking have been conducted in any of the 10 recent CT evaluations that have taken place in the SJV. The bulk of the work reported 11 here has either been of short-enough duration, used minimum till equipment that has been 12 successful in alleviating compaction, or relied on dedicated traffic and crop growth zone 13 production approaches that themselves minimize compaction risks. To be eventually 14 sustainable over the long-term, however, CT systems will likely need to employ some 15 combination of very deliberate compaction avoidance with perhaps targeted zone or 16 vertical tillage (Carter, 1996).

17

The cost savings and general resource conservation benefits that may be provided by CT cotton production systems and that have recently been demonstrated in a number of the studies reported here thus warrant further evaluation and development. Provided yield performance, or more importantly, bottom-line profitability is maintained, the CT systems or appropriate modifications of them may be increasingly attractive to producers and also eventually more common in SJV cotton growing areas. Cotton producers

1	interested in these CT options might increase their chances for success at them by
2	considering the following as they work to improve their tillage systems.
3	
4	Keys to Successful Adoption of CT
5	
6	There is a growing CT experience and knowledge base that includes farmers, University
7	of California Advisors, private sector consultants, and NRCS Conservationists in the SJV
8	and although much local CT system experience is currently more directly related to dairy
9	silage crop production, good practical information and guidance from these successes
10	may be available and useful to SJV cotton farmers. A network of these information
11	sources can be found by contacting California's Conservation Tillage and Cropping
12	Systems Workgroup at http://groups.ucanr.org/ucct/
13	
14	Successful and sustainable adoption of CT practices requires long-term planning and a
15	number of relatively major changes to a cropping system. Growers thus attempting to
16	transition to this type of management would benefit from very deliberate and up-front
17	consideration of a number of factors that will eventually determine success. Such
18	considerations include: starting the transition to CT with uncompacted field subsoil
19	layers that can initially be achieved by ripping plow pans before CT practices are
20	instituted, restricting tractor, implement and harvest equipment traffic to the greatest
21	extent possible, using GPS-enabled "zone" production trafficking, and very deliberately
22	avoiding tractor work when the field is wet.
23	

1	Converting SJV cotton production to no-till or strip-till seeding techniques is not a trivial
2	endeavor and because such a conversion entails risk, producers would do well to initially
3	start on a somewhat small scale before attempting wholesale, farm-scale transformations.
4	In addition, while both of the studies described in this report were furrow irrigated, other
5	irrigation systems such as solid-set subsurface drip or overhead center pivot, may
6	ultimately be more compatible with CT. Studies are now underway in Five Points to
7	evaluate the coupling of these irrigation systems for CT cotton. A number of incentive
8	and risk management programs are currently available via the CT and Cropping Systems
9	Workgroup to help with initial CT cotton efforts.
10	
11	As critical as seeding and establishment practices are in conventional cotton production
12	fields, because surface residues may be present and because extensive seedbed
13	preparation operations are no longer performed using no-till or strip-till systems, they are
14	even more critical for success with CT. Having proper planter equipment, knowing how
15	to operate it, and dedicating the time required for careful planting are keys to successful
16	CT adoption for cotton.
17	
18	UC's Conservation Tillage and Cropping Systems Workgroup maintains a considerable
19	data base and a variety of networking opportunities for SJV farmer who are interested in
20	transitioning to CT. For additional information contact Workgroup members at
21	http://groups.ucanr.org/ucct/
22	
23	
24	

1 <b>References</b>
---------------------

3	Arroues, K	. 2000.	Classification	and correlation	of the soils of Fresno
---	------------	---------	----------------	-----------------	------------------------

- 4 County, western part. USDA-NRCS, Washington, DC.
- 5
- 6 Carter, L.M. 1996. Tillage. In Cotton Production Manual. University of California
- 7 Division of Agriculture and Natural Resources Publication 3352. Pages. 175 186.
- 8
- 9 Carter, L. 2007. USDA and Cotton in Kern County, USDA, ARS. November 29, 2007
- 10 http://www.ars.usda.gov/8F673E08-829A-4B92-9E83-
- 11 34630579A850/FinalDownload/DownloadId-
- 12 95D38A52B4221650968A619C5A16D65B/8F673E08-829A-4B92-9E83-
- 13 34630579A850/sp2UserFiles/Place/53030000/KernCot.pdf
- 14
- 15 Mitchell, J.P., G.S. Pettygrove, S. Upadhyaya, A. Shrestha, R. Fry, R. Roy, P. Hogan, R.
- 16 Vargas, and K. Hembree. 2009. Classification of conservation tillage practices in
- 17 California irrigated row crop systems. Publication 8364. <u>http://anrcatalog.ucdavis.edu</u>
- 18 Mitchell, J.P., K.M. Klonsky, E.M. Miyao, and K.J. Hembree. 2009. Conservation tillage
- 19 tomato production in California's San Joaquin Valley. UC ANR Communication Services
- 20 Publication 8330.
- 21

22	Mitchell, J.P.,	K.Klonsky, A	Shrestha, F	R. Fry, A. l	DuSault, J.	Beyer, and R.	Harben.
----	-----------------	--------------	-------------	--------------	-------------	---------------	---------

- 23 2007. Adoption of conservation tillage in California: Current status and future
- 24 perspectives. Australian Journal of Experimental Agriculture, 47(12):1383-1388.

1	
2	Mitchell, J.P., W.R. Horwath, R.J. Southard, N.M. Madden, D.S. Munk, T. Gohlke and
3	R. Bickel. Submitted. Agron. J.
4	
5	Mitchell, J.P., E.M. Miyao, K.Klonsky and R. DeMoura. Covercropping and
6	conservation tillage in California processing tomato production systems. Submitted.
7	ANR Communication Services.
8	
9	Zobeck, T.M., J. Crownover, M. Dollar, R.S. Van Pelt, V. Acosta-Martinez, K.F.
10	Bronson and D.R. Upchurch. 2007. Investigation of soil conditioning index values for
11	Southern High Plains agroecosystems. Journal of Soil and Water Conservation.
12	62(6):433-442.

1 Table 1. Pre-plant tillage operations and operating costs for a cotton crop in the San

				Costs per Acre	
	Operation	Hours/acre	Labor	Fuel, lube & repairs	Total Cost
	Stubble disk Chisel	.54 .24	\$9 4	\$28 14	\$37 18
	Triplane	.15	2	14 7	9
	List beds	.13	2	7	9
	Dry mulch / Lilliston beds	.25	4	8	12
	Total	1.32	\$21	\$64	\$85
3	<sup>1/</sup> Operating costs of	lo not include equip	ment ownership	o or depreciation.	
4					
5					
6					
7					
8					
9					
10					
11					
12					
13					
14					
15					
16					
17					
18					

Joaquin Valley estimated for  $2010^{1/2}$ 

1 Table 2. Comparison of standard tillage (ST) and conservation tillage (CT)

operations with and without cover crops used in this study for
--

(Each "X" indicates a separate instance of each operation.)

	With c	over crop	Without cover crop	
Operation	ST	СТ	ST	СТ
Disk	XX		XX	
Chisel	Х		Х	
Level (Triplane)	Х		Х	
List beds	Х		XX	
Spray Herbicide: Treflan	Х		Х	
Incorporate Treflan (Lilliston)	XX		XX	
Spray Herbicide: Roundup	XX	XXXX	Х	XXX
Cultivate – Rolling Cultivator	XX		Х	
Chain Beds	Х	Х		
Plant Cotton	Х	Х	Х	Х
Fertilize	Х	Х	Х	Х
Plant Cover Crop	Х	Х		
Mow Cover Crop	Х	Х		
Spray Insecticides/Growth Reg	XX	XX	XX	XX
Spray: Defoliate	Х	Х	Х	Х
Spray Insecticides	XX	XX	XX	XX
Harvest-Custom	Х	Х	Х	Х
Times Over Field	23	15	19	11

- Table 3. Tillage and cover crop system soil condition index and estimates of diesel fuel use.

Cropping System*	Soil conditioning index <sup>§</sup>	Diesel fuel use (gallons)	Fuel cost for entire simulation (\$)
STNO	-0.71	32	128.6
STCC	-0.96	40	160.6
CTNO	0.43	9.3	36.8
CTCC	0.52	11	43.27
	0.52		

\*STNO = Standard tillage no cover crop, STCC = Standard tillage with cover crop,

CTNO = Conservation tillage no cover crop CTCC = Conservation tillage with cover 

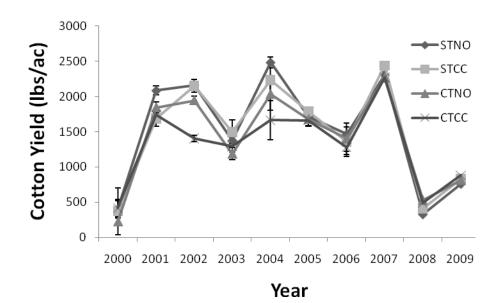
crop. § SCI = soil conditioning index value; 

1	Table 4.	Cotton lint yields for standard tillage, no-tillage, strip-tillage, twin-row no-
2		tillage, and ultra-narrow row no-till drill seeding following tomato harvest,
3		Five Points, CA

Tillage /	2003	2005	2007	Average
planting system				over 3 yrs
	(lbs/ac)	(lbs/ac)	(lbs/ac)	(lbs/ac)
Standard tillage	1,638 a	1,475 a	1,885 ns	1,666
No-tillage	1,538 b	1,464 a	1,929 ns	1,644
Strip-tillage	1,348 c	1,450 a	1,887 ns	1,562
Twin-row no- tillage	1,696 a	1,371 b	1,893 ns	1,653
Ultra-narrow row drill seeded no-tillage	1,540 b	1,280 b	1,821 ns	1,547

# Figure 1. Cotton yield per acre

- 3 4



### Figure 2. Cost of production per acre

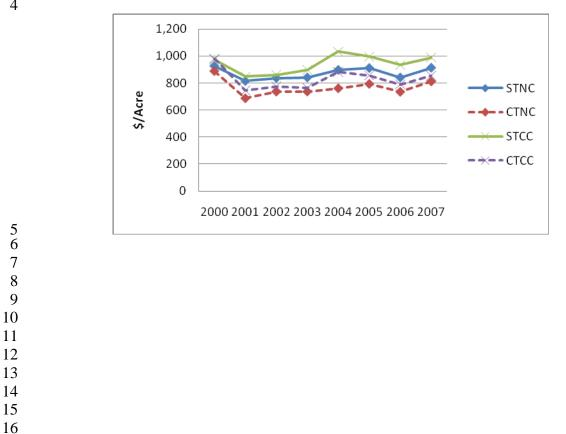
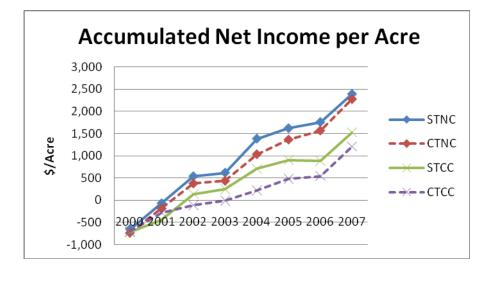


Figure 3. Net returns per acre





1	Photo1	No-till planting into wheat residue, Five Points, CA 2007
2		
3	Photo 2	Strip-till seedbed preparation prior to cotton seeding, Borba Farms,
4		Riverdale, CA 2003
5		
6	Photo 3	Ridge-till cotton seeding, Borba Farms, Riverdale, CA 2003
7		
8	Photo 4	Wilcox Agriproducts "Eliminator" minimum tillage implement converting
9		shredded cotton beds into flat seedbed
10		
11	Photo 5	Sunflower 15 ft no-till grain drill seeding triticale / pea cover crop into
12		shredded and root pulled cotton residues, Five Points, CA
13		
14	Photo 6	No-till seeding of cover crop into shredded and root pulled cotton residue,
15		Five Points, CA 2007
16		
17	Photo 7	John Deere 1560 no-till drill used for seeding ultra-narrow row (7.5"
18		between rows) cotton, Five Points, CA
19		
20	Photo 8	Stripper-head cotton harvester picking ultra-narrow no-till drill seeded
21		cotton, Five Points, CA
22		

1	Photo 9	Horizontal disk blade toolbar used for cotton root shearing and dislodging
2		following stalk shredding, Five Points, CA
3		
4	Photo 10	Cotton residue following stalk shredding and root pulling with an Arizona
5		Drip Systems (Coolidge, AZ) root puller
6		
7		
8		

1	List of Figures
2	
3	
4	Figure 1
5	Cotton yield (lbs lint/ac) for STNC (standard tillage no cover crop), STCC (standard
6	tillage with cover crop), CTNC (conservation tillage no cover crop), and CTCC
7	(conservation tillage with cover crop) for $2000 - 2007$ at the University of California
8	West Side Research and Extension Center, Five Points, CA study
9	
10	Figure 2
11	Costs of cotton production (\$/ac) for tillage and cover cropping systems evaluated at the
12	University of California West Side Research and Extension Center, Five Points, CA.
13	Symbols are identical to those in Figure 1.
14	
15	Figure 3
16	Net returns (\$/ac) for tillage and cover cropping systems evaluated at the University of
17	California West Side Research and Extension Center, Five Points, CA. Symbols are
18	identical to those in Figure 1.

# Sidebar 1 Classification of tillage systems in California

no-tillage	soil is left undisturbed from harvest
	to planting except perhaps for
	injection of fertilizers
strip-tillage	seed row is tilled prior to planting to
	allow residue removal, soil drying
	and warming and in some cases
	subsoiling
ridge-tillage	soil is undisturbed from harvest to
	planting expect for fertilizer
	injection and crops are seeded and
	grown on ridges or shallow beds that
	have been formed or built during
	prior growing season
mulch-tillage	any CT systems other than no-till,
	strip-till, or ridge-till that preserves
	30 percent or more surface residue
minimum tillage	systems that reduce tillage passes by
	at least 40% relative to what was
	conventionally done in 2000

typically by using tillage

implements that "combine passes"